Ryan White HIV/AIDS Program Services Report (RSR)

ervice Informat	tion			
field with an asterisk 🗯 b	efore it is a required field.			
	funding, including EHE ar	unding. Select the services nd CARES Act, and RWHAP		
RWHAP Funding	EHE Funding	CARES Act Funding	Delivered	Service Category
				Planning or evaluation
				Quality managemen
				quanty managemen
Core Medical Services	RWHAP-Related Funding (Program Income and Pharmaceutical Rebates)	EHE Funding	EHE Carryover Funding	CARES Act Funding
	Funding (Program Income and Pharmaceutical	EHE Funding		
RWHAP Funding	Funding (Program Income and Pharmaceutical		Funding	

Instruction Manual 2023

Release Date: February 5, 2024 (Version 2)

Public Burden Statement: An agency may not conduct or sponsor, and a person is not required to respond to, a collection of information unless it displays a currently valid OMB control number. The OMB control number for this project is 0906-0039, and the expiration date is 12/31/2024. Public reporting burden for this collection of information is estimated to average 51 hours per response, including the time for reviewing instructions, searching existing data sources, and completing and reviewing the collection of information. Send comments regarding this burden estimate or any other aspect of this collection of information, including suggestions for reducing this burden, to HRSA Reports Clearance Officer, 5600 Fishers Lane, Room 14N136B, Rockville, Maryland 20857.

HIV/AIDS Bureau Division of Policy and Data Health Resources and Services Administration U.S. Department of Health and Human Services 5600 Fishers Lane, Room 9N164A Rockville, MD 20857





Table of Contents

Icons Used in This Manual 1
Background 2
Ryan White HIV/AIDS Program
Recipient and Subrecipient Reporting Requirements
Terminology
Classification of Organizations
Eligible Services Reporting
RWHAP Services
What's New for 2023
Login.gov Integration7
EHE Carryover Services
Ryan White HIV/AIDS Program Services Report9
RSR Recipient Report10
Accessing the RSR Recipient Report11
Reviewing and Verifying Your Contracts in the GCMS16
Completing the RSR Recipient Report16
Frequently Asked Questions About the RSR Recipient Report
RSR Provider Report
Accessing the RSR Provider Report
Completing the RSR Provider Report
Frequently Asked Questions About the RSR Provider Report62
RSR Client-level Data65
Checking the Client-level Data XML File65
Client-level Data Elements
Frequently Asked Questions About the Client-Level Data
Appendix A. Required Client-level Data Elements for RWHAP Services
Appendix B. Administrative and Technical Services Definitions
Glossary

Icons Used in This Manual

The following icons are used throughout this manual to alert you to important and/ or useful information.



The Note icon highlights information you should know when completing this section.

Ç

The Tip icon points out recommendations and suggestions that can make it easier to complete this section.



The Question Mark icon indicates common questions and their answers.



All new text in the document is indicated with a gray highlight.

Background

Ryan White HIV/AIDS Program

The Ryan White HIV/AIDS Program (RWHAP), first authorized by the U.S. Congress in 1990, is administered by the U.S. Department of Health and Human Services (HHS), Health Resources and Services Administration's (HRSA) HIV/AIDS Bureau (HAB). This is the largest federal program focused on HIV. The RWHAP funds HIV care and treatment services for low-income people with HIV. Many people who receive services through the RWHAP are uninsured or underserved. Cities, states, counties, and community-based groups receive RWHAP funds to provide HIV medical care, treatment, and support services for people with HIV; improve health outcomes; and reduce the transmission of HIV.¹

More than half of people with diagnosed HIV in the United States — approximately 576,076 in 2021 — receive services through the RWHAP. The RWHAP provides a comprehensive system of care and treatment that plays a key role in ending the HIV epidemic in the United States and works to support the four national goals outlined in the <u>HIV National Strategic Plan</u>:

- Prevent new HIV infections
- Improve HIV-related health outcomes of people with HIV
- Reduce HIV-related disparities and health inequities
- Achieve integrated and coordinated efforts that address the HIV epidemic among all partners and stakeholders

The RWHAP has been increasingly successful at achieving improved outcomes along the HIV care continuum. RWHAP Services Report (RSR) client-level data demonstrate annual improvements in viral suppression, from 85.9 percent of clients in medical care achieving viral suppression in 2017 to 89.7 percent in 2021.² Continued improvements in viral suppression will help improve quality and length of life for people with HIV and prevent further HIV transmission.

HRSA HAB regularly monitors program performance to demonstrate accountability and impact. It also integrates performance measurement into long-term programmatic plans to ensure its programs support HRSA strategies.

¹ Ryan White HIV/AIDS Program Legislation. <u>https://ryanwhite.hrsa.gov/about/legislation</u>.

² 2021 Ryan White HIV/AIDS Program (RWHAP) Annual Client-level Data Report. <u>https://ryanwhite.</u> <u>hrsa.gov/data/reports</u>.

Recipient and Subrecipient Reporting Requirements

Federal regulations explicitly state that grant recipients must monitor and report program performance to ensure they are using their federal grant program funds in accordance with program requirements.³

Title 45 CFR § 75.342(a), monitoring and reporting program performance:

The non-Federal entity is responsible for oversight of the operations of the Federal award-supported activities. The non-Federal entity must monitor its activities under Federal awards to assure compliance with applicable Federal requirements and performance expectations are being achieved. Monitoring by the non-Federal entity must cover each program, function, or activity. See also §75.352.

The federal regulations additionally impose subrecipient monitoring requirements. See 45 CFR §75.352(d):

All pass-through entities must: (d) Monitor the activities of the subrecipient as necessary to ensure that the subaward is used for authorized purposes, in compliance with Federal statutes, regulations, and the terms and conditions of the subaward; and that subaward performance goals are achieved.

HRSA HAB has established the following Office of Management and Budget-approved reporting requirements and has imposed them as terms of award on RWHAP-funded recipients and subrecipients.

If any protected health information is included in the Ryan White HIV/AIDS Program Services Report, such disclosure is permitted by covered entities, without the written authorization of the individual, as a disclosure to a public health authority. See 45 CFR 164.512(b).

³ The rules and requirements that govern the administration of HHS grants are set forth in the regulations found in the Uniform Administrative Requirements, Cost Principles, and Audit Requirements for HHS Awards, 45 CFR part 75

Terminology

This section provides an overview of select terms used throughout this manual and the RSR web system that will be helpful for agencies to understand.

Classification of Organizations

Recipient: A recipient is an organization that receives funding directly from HRSA HAB. A recipient must complete a separate RSR Recipient Report for each RWHAP or Ending the HIV Epidemic (EHE) initiative award they receive. Recipients may provide services themselves or allocate funding to other organizations to provide services.

Provider: A provider is any organization that provides services including direct services to clients and/or administrative and technical services. Each provider must complete an RSR Provider Report and upload a properly formatted client-level data file (if they provide services to clients). A provider may be a recipient, a subrecipient, and/or a second-level provider.

Subrecipient: A subrecipient (Figure 1) is an organization that receives funding directly from a recipient to provide services.

Second-level Provider: A second-level provider (Figure 2) is an organization that receives funding through a subrecipient to provide services. Occasionally, recipients will use an administrative agent to award and/or monitor the use of their funds. In this situation, the administrative agent (or fiscal intermediary provider) is the recipient's subrecipient. When this subrecipient enters into a contract with another provider to use the recipient's funds to deliver services, that provider is considered a second-level provider to the recipient.

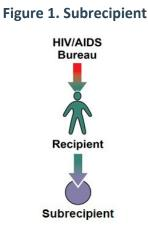
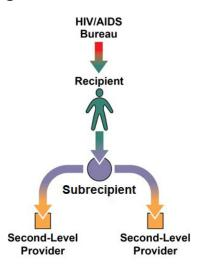


Figure 2. Second-level Provider



Eligible Services Reporting

All RWHAP agencies are required to complete Eligible Services reporting as part of the 2023 RSR. Under the Eligible Services reporting requirement, providers must report data for every eligible client that received a service that the provider was funded to provide with either RWHAP, RWHAP-related (including program income and pharmaceutical rebates), or EHE initiative funding.

When determining whether to report a client, providers should consider two questions:

- 1. Did this client receive at least one service during the reporting period that my organization was funded to provide with RWHAP funding, RWHAP-related funding, and/or EHE initiative funding (regardless of final payor)?
- 2. Is this client eligible to receive funded services?

If the answer is "yes" to both questions, then the client should be reported on the 2023 RSR. Eligibility requirements are typically set at the recipient level and differ based on the type of funding received to provide services. For RWHAP and RWHAP-related funding, contact your recipient(s) to determine your site's eligibility requirements.

For EHE initiative funding, all clients with HIV are eligible to receive EHE initiativefunded services. Therefore, agencies that receive EHE initiative funding should report all clients with HIV who receive a service the agency is funded to provide with either RWHAP, RWHAP-related, or EHE initiative funding, regardless of the final payor.

For further clarification on Eligible Services reporting and determining which clients to report in your RSR client-level data, please see <u>RSR In Focus: Understanding Eligible</u> <u>Services Reporting</u>.



How do I determine which clients are eligible to receive funded services?

Eligibility requirements differ based on the type of funding the provider receives to provide services. For RWHAP and RWHAP-related funding, eligibility requirements are typically set at the recipient level and are usually based on client income and location. Contact your RWHAP recipient(s) to determine your site's eligibility requirements for all funding provided by your recipient(s). Additionally, providers that generate their own RWHAP-related funding (program income or pharmaceutical rebates) set their own requirements for those funds.

For EHE initiative funding, all clients with HIV are considered eligible to receive EHE initiative-funded services. Therefore, providers that receive EHE initiative funding to provide services should report all clients with HIV who receive a service for which the provider received RWHAP, RWHAP-related, or EHE initiative funding.



How do I know if I should report a client in my client-level data? You should report a client if they are eligible to receive funded services and they received a service that your organization was

services and they received a service that your organization was funded to provide with either RWHAP, RWHAP-related, or EHE initiative funding.



Should I report client-level data from Housing Opportunities for Persons with AIDS (HOPWA) clients?

HOPWA clients should only be included in the RSR if they meet the requirements described in <u>Eligible Services Reporting</u>. If the client is considered a HOPWA-only client, please do not report those individuals on the RSR. For further information on the HOPWA program, visit the <u>HUD Exchange website</u>.

RWHAP Services

Funded services are divided into three groups:

- Administrative and technical services
- Core medical services
- Support services

Definitions for administrative and technical service categories can be found in <u>Appendix B</u> of this manual. RWHAP core medical and support service categories are listed and explained in <u>Policy Clarification Notice (PCN) #16-02 "Eligible Individuals</u> and <u>Allowable Uses of Funds."</u>

For agencies that received EHE initiative funds

The EHE Initiative Services service category includes those services that are funded through EHE initiative funding but do not meet the definition of one of the existing RWHAP service categories as outlined in <u>PCN #16-02</u>.

EHE initiative funding dedicated to services that do meet the definition of one of the RWHAP core medical or support service categories should be reported under that specific service category.



If you have any questions or need assistance with service category definitions, please contact RWHAP Data Support at 1-888-640-9356 or via email at <u>RyanWhiteDataSupport@wrma.com</u> for assistance.

What's New for 2023

Login.gov Integration

To enhance the HRSA EHBs' security, recipients and providers will now use Login.gov and two-factor authentication when logging into the HRSA EHBs. All users must have a valid Login.gov account using the same email address as their HRSA EHBs account to access the RSR. For assistance creating or managing your Login.gov account, contact the Login.gov Help Center at (844) 875-6446 or by <u>submitting a help ticket online</u>.

EHE Carryover Services

Services that agencies are funded to provide with EHE initiative carryover funding should continue to be reported on in the RSR. Recipients now have a place to designate EHE initiative carryover funded services in their contracts in the Grantee Contract Management System (GCMS). Please see the <u>GCMS Manual</u> for further instructions on adding services funded by EHE initiative carryover to your contracts.

EHE initiative carryover funded services will populate within the RSR Recipient Report and any associated RSR Provider Reports in both the Program Information (Figure 3) and Service Information (Figure 4) sections.

Figure 3. RSR Provider Report: Screenshot of the Program Information Section with EHE Initiative Carryover Funded Services

• • •										
\leftarrow \rightarrow	C				\$					
3. Fund	3. Funding Source Certification:									
Pha	This item lists all of your agency's sources of Ryan White HIV/AIDS Program (RWHAP) funding, including EHE and CARES Act, and RWHAP-related (Program Income and Pharmaceutical Rebates) funding. Please verify that this list is accurate. If a funding source is missing, contact your recipient and ask them to add your agency to their list of contractors. If a recipient that did not fund your organization is listed, contact Ryan White HIV/AIDS Program Data Support for assistance.									
-	EHE	County Health Department	· · · · · · · · · · · · · · · · · · ·	UT8HA00000	No					
	EHE Funded Services: Mental Health Services, Outpatient/Ambulatory Health Services EHE Carryover Funded Services: AIDS Pharmaceutical Assistance, Mental Health Services									
+	+ Part A County Health Department H89HA00000 No									
	Part A County Health Department H89HA00000 No									

Figure 4. RSR Provider Report: Screenshot of the Service Information Section with EHE Initiative Carryover Funded Services

$\cdot \rightarrow C'$						${}$
ore Medical Services						
RWHAP Funding	RWHAP-Related Funding (Program Income and Pharmaceutical Rebates)	EHE Funding	EHE Carryover Funding	CARES Act Funding	Delivered	Service Category
						Mental Health Services
						Outpatient/Ambulatory Health Services



Provider Report General Information

Providers can now update their Organization Details, Organization Contacts, and Provider Profile Information directly in their Provider Report. Those changes will be applied to their Organization Profile in the HRSA EHBs. Previously, providers were instructed to update these fields in their Organization Profile and synchronize those changes with their Provider Report. For further instructions, see <u>General Information</u>.



Redesigned Clients by ZIP Code Section

The Clients by ZIP Code section of the Provider Report has been redesigned to be easier to use and more informative. Providers that choose to upload their ZIP code data into their report will now be able to view detailed feedback on any issues in their file if it fails to upload or if the system is unable to read it. Please note there are no changes to the Clients by ZIP Code template file or the ZIP code data collected in this section of the Provider Report. For further details on these changes, please see <u>Clients by ZIP Code</u>.

Ryan White HIV/AIDS Program Services Report

The RWHAP Services Report (RSR) is an annual data report completed by RWHAP recipients and providers. This report provides data on the characteristics of the funded recipients and their providers, clients served, and services delivered. The RSR comprises three components: the Recipient Report, the Provider Report, and the client-level data (CLD).

The RSR Recipient Report is completed by recipients who must complete a separate RSR Recipient Report for each RWHAP or EHE initiative award they receive.

All providers (including providers of direct client services and/or administrative and technical services) must complete a single RSR Provider Report. Providers of direct client services must upload a properly formatted CLD file as part of their Provider Report submission.

For further instructions on completing each part of the RSR, see the sections below:

- <u>RSR Recipient Report</u>
- <u>RSR Provider Report</u>
- <u>RSR Client-level Data</u>



If you have any questions or are unsure what part(s) of the RSR your organization must complete, please contact RWHAP Data Support at 1-888-640-9356 or via email at <u>RyanWhiteDataSupport@wrma.</u> <u>com</u> for assistance.

RSR Recipient Report

All recipients must submit an RSR Recipient Report for each RWHAP or EHE initiative award received from HRSA HAB. For example:

- An agency with a RWHAP Part A grant will complete one RSR Recipient Report.
- An agency with an EHE initiative award and a RWHAP Part A grant will complete two Recipient Reports one for its EHE initiative award and one for its RWHAP Part A grant.
- An agency with both a RWHAP Part C and a RWHAP Part D grant will complete two Recipient Reports — one for its RWHAP Part C grant and one for its RWHAP Part D grant.

The RSR Recipient Report is divided into two sections: General Information and Program Information. The first section, General Information, contains basic information about the recipient organization such as the mailing address and contact information.

The second section, Program Information, is a list of all the organizations that were funded to provide services during the reporting period including any subrecipients, second-level providers, and the recipient themselves (if they provide services using their award funding). This list is populated from the contracts entered by the recipient in the Grantee Contract Management System (GCMS). All providers (including the recipient if they provide services) must have a contract in the GCMS and be listed in the Program Information section to be tied to the recipient's award and have an RSR Provider Report to submit.

Accessing the RSR Recipient Report

To access the RSR Recipient Report, follow these steps.

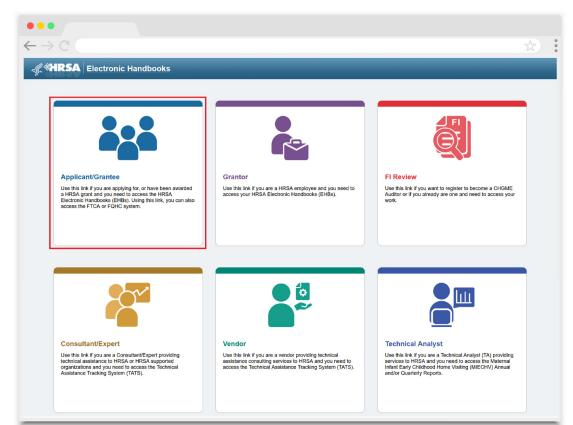
STEP ONE: Navigate to the <u>HRSA Electronic Handbooks (EHBs</u>). On the Select Role page, choose the "Applicant/Grantee" box at the top-left side of the screen (Figure 5). On the next page, select the "Login" button and log in using your username, password, and selected method of two-factor authentication.

Beginning May 26, 2023, to access the EHBs, all recipients and providers must use Login.gov and two-factor authentication. For information about the new EHBs login process and Login.gov, including step-by-step instructions, a video, and FAQs, refer to the EHBs Wiki Help page or check out HRSA's EHBs Login Process webinar.

Ç

For assistance with your EHBs account, call the EHBs Customer Support Center at 1-877-464-4772. For assistance with your Login. gov account, contact the Login.gov Help Center at 844-875-6446 or by <u>submitting a help ticket online</u>.

Figure 5. HRSA Electronic Handbooks: Screenshot of the EHBs Select Role Page



STEP TWO: From the EHBs homepage, hover your cursor over the "Grants" tab, on the top-left side of the screen (see Figure 6).



If you need help navigating the EHBs to find your RSR, call the EHBs Customer Support Center at 1-877-464-4772.

Figure 6. HRSA Electronic Handbooks: Screenshot of the Recipient EHBs Homepage

HRSA Electronic Handl	books	<u>a</u>		•
Tasks Organization Grants	Free Clinics FQHC-LALs Dashboards Resources			
My Tasks	Tracking		Smart Assist	
	Category Submitted Tasks 🗗	Submitted Status	Change Project Director (PD) Remove user from an organization	
31 _{All}	Other Submissions Part A Annual Progress Report - Part A Annual Progress Report	06/30/2023 Under Review	> Remove user permissions for a grant	
_	Noncompeting Continuation Progress Report	12/01/2021 Processed	 Request a submission deadline extension 	
Late A	Performance EHE 2021 Triannual Data Report - Trimester 2 - Ending the HIV Epidemic	10/15/2021 Under Review		
0	C Other Submissions Year 1 Revised Budget and Work Plan- Submission of Year 1 Revised Budget	05/01/2020 Processed		
Due Within 30 Days	Other Submissions Estimated Part A Unobligated Balances (UOB) and Estimated Carryover - Estim	3 11/15/2019 Processed		
Favorites	Help		Recently Accessed	
Pending Tasks	Getting Started in the El-		Grant Performance Reports 3 days ago	
		/ Wildts New		

STEP THREE: From the resulting dropdown menu, under the "Submissions" header, select "Work on Performance Report" (Figure 7).



Requests Work on existing Prior Approva Request New Prior Approval @ Requests			
Requests Work on existing Prior Approva Request New Prior Approval (Add a Grant to My Po	ortfolio 🛈 View Author	izad Unaro
Work on existing Prior Approva Request New Prior Approval	Add a Grant to My Po	ortfolio 🛈 View Author	ized Licere
Request New Prior Approval d			izad Lleare
	Work on a Grant in N		ized Oseis
Reports 🗿 Work on Existing Health Cente		Vy Portfolio 🕣 Authorize Ne	ew Users
	r H80 CIS 👔 View My Access Req	quests Approve Acc	cess Requests
Request New Health Center H	80 CIS 🗿		
Manage HCCN PHCs			
Applications			
Validate Grants.gov Application	is ()		
Allow Others to Work on My Ap	plications 👔		
tions View My Applications 🗃			
Search Funding Opportunities	0		
		Recently Accessed	
ing Started in the El	HBSI .	Grant Performance Repo	
ng Started EHBs	1		3 days ago
	>HRSA Contacts	Grant Performance Repo	rts 6 days ago
	Validate Grants.gov Application Allow Others to Work on My Apj ations View My Applications O Search Funding Opportunities	Validate Grants gov Applications O Allow Others to Work on My Applications O ations View My Applications O Search Funding Opportunities O	Validate Grants.gov Applications ① Allow Others to Work on My Applications ③ ations View My Applications ④ Search Funding Opportunities ④ Recently Accessed

STEP FOUR: On the bottom of the next page, the Submissions - All page, under "Submission Name," locate your 2023 RSR. Select "Start" or "Edit" under the "Options" header to access the RSR system (Figure 8). A new window will appear.

Figure 8. HRSA Electronic Handbooks: Screenshot of the Submissions - All Page

•••								
$\leftarrow \rightarrow \mathbb{C}$			\$					
ALL TASKS «	2) Submissions - All							
Tasks	Not Completed Recently Completed All							
Pending Tasks Archived Tasks	Search Filters:							
Grants	Basic Search Parameters							
Requests Health Center CIS	Grant Number (e.g. C80CS16989) (comma separated list)	Submission Name Like						
Requests Grant Applications Prior Approvals Submissions	Submission Tracking Number Like	 ✓ All ✓ Organization ✓ Health a 	nd Happiness Clinic					
Submissions User Access Requests	Submission Deadline Between And	Submission Type	A					
Review Requests		Submission Type						
	Advanced Search Parameters							
	Sort Method (Grid Custom)							
		Search N	ame: Save Parameters Search					
	Export To Excel		📌 Search 🚔 Saved Searches 📼					
	H (1 2 3) H Page size: 15 V Go		36 items in 3 page(s)					
	Submission Name Submission Type Organization Grant #	Tracking Reporting Period Deadline	Submitted Date Status Options					
	Y IIA Y IIA Y	Y						
	RSR 2023 Annual Performance Health and Happiness Clinic H76HA00000 Performance Reports	1/1/2023 - 03/25/2024 12/31/2023	Not Started 💿 Start 💌					

STEP FIVE: You are now in the RSR Recipient Report Inbox (Figure 9). From here, you can access your report as well as the contracts in the GCMS. To access the GCMS, select "Search Contracts" in the Navigation panel on the left side of the screen. To access your RSR Recipient Report, select the envelope icon under the "Action" column. If the report has not been started yet, the icon will read "Create." Once the report has been started, it will instead read "Open."

Figure 9. HRSA Electronic Handbooks: Screenshot of the RSR Recipient Report Inbox

$\leftrightarrow \rightarrow C$									\$
AVIGATION «	RSR Recipient	t Report Inbo	x				١	our sessior	will expire in: 20
ibox 🔹	Report ID	Fund Source	Grant Number	Recipient Name	Reporting Period	Modified Date	Status	Action	Action History
Recipient Report		Part C	H76HA00000	Health and Happiness Clinic	RSR 2023 Annual		Not Started	Create	<mark></mark> History
Check your XML	H ◀ 1 ►	N Page Si	ze : 25 💌						1 items in 1 page
Search Contracts									
arch 🔺	For help with EHE	as contact the HR	SA Help Desk by phon	e at 1-877-Go4-HRSA (1-877-464-4772) Monday through Friday, 8:00	a.m. to 8:00 p.m. Eastern Ti	ime. Or use the	HRSA Electro	onic Handbooks
Recipient Reports Provider Reports	Contact Center he RyanWhiteDataSt			online. For questions regarding data co	ntent and/or reporting requirem	nents, please contact Data S	Support at 1-88	8-640-9356 or	email to

Reviewing and Verifying Your Contracts in the GCMS

All RWHAP and EHE initiative contract information is stored in the Grantee Contract Management System (GCMS). Contract information from the GCMS is pulled directly into and will populate the RSR Recipient Report. All organizations that are funded to provide services with your grant (including your own recipient organization if you provide services) must have a contract in the GCMS to be associated with your award and have an RSR Provider Report to submit.

Contracts are typically entered into the GCMS by recipients as part of their PTR/ Allocations Report submissions. For the RSR Recipient Report, recipients must review their contracts in the GCMS to make sure they are accurate and up to date, paying particular attention to the funded service categories and making sure each provider has a contract for the reporting period. Recipients that utilize RWHAP-related funding (including program income and pharmaceutical rebates) must make sure that RWHAP-related funded services are included in their GCMS contracts as well. Contracts listed in the GCMS should match the actual agreements recipients have in place with their subrecipients. For the purpose of the RSR, contracts include formal contracts, memoranda of understanding, or other agreements.

For in-depth instructions on managing contracts in the GCMS, please see the <u>GCMS</u> <u>Instruction Manual</u> and the <u>Completing the GCMS webinar</u> available on the TargetHIV website.

If you need help managing your contracts or locating/adding a subrecipient to the web system, contact RWHAP Data Support at 1-888-640-9356 or via email at <u>RyanWhiteDataSupport@</u> wrma.com.

Completing the RSR Recipient Report

Once you have reviewed your contracts in the GCMS and made any necessary updates, you are ready to begin working on the RSR Recipient Report. To access the RSR Recipient Report Inbox, select "Recipient Report" under the "Inbox" header in the Navigation panel on the left side of the screen. Access your report by selecting the envelope icon under the "Action" column (Figure 9). Opening your report will automatically direct you to the General Information section of the report.

You can navigate through each section of the Recipient Report and all report actions using the Navigation panel on the left side of the screen (Figure 10). Complete each section of the report before validating and certifying it. Once the Recipient Report has been certified, it will advance to "Submitted" status only when all associated RSR Provider Reports have been submitted and accepted by the recipient.



Figure 10. RSR Recipient Report: Screenshot of the Navigation Panel

General Information

The General Information section (Figure 11) of the RSR Recipient Report contains multiple fields prepopulated from the HRSA EHBs with basic details about your organization. Review each of the fields as follows below for accuracy and make any updates as needed. Ensure that all required fields have a response. If you make any changes to the information on this page, select "Save" at the bottom-right of the screen to save your edits.

- 1. Official Mailing Address
 - a. Street
 - b. City
 - c. State
 - d. ZIP Code
- 2. Organization Identification
 - a. EIN
 - b. UEI



If you need help locating your organization's UEI, contact RWHAP Data Support for assistance by phone at 1-888-640-9356 or via email at <u>RyanWhiteDataSupport@wrma.com</u>.

- **3.** Contact information of person responsible for this submission: The person listed here will be the primary contact for RSR-related issues.
 - a. Name
 - b. Title
 - c. Phone and extension (if applicable)
 - d. Fax
 - e. Email
- 4. Did you receive a Minority AIDS Initiative designation for your Part C or D grant (documented on your Notice of Award) at any time during the reporting period? This question is for RWHAP Parts C and D recipients only. Indicate whether your agency received a Minority AIDS Initiative (MAI) designation during the reporting period. If your agency did receive MAI funding, specify the most recent percentage designation for the reporting period.
 - No
 - Yes
 - If yes, please specify the most recent percentage designation for the reporting period

\rightarrow C'		X
eneral Information		
	ulated from the HRSA Electronic Handbooks (EHBs). Please verify that the informat information in the RSR Recipient Report does not update your information in the El	
1. Official Mailing Address:		
* a. Street:	123 Main Street	
* b. City:	Big City	
* c. State:	MO 🗸	
* d. Zip Code:	12345-1234	
2. Organization Identification		
* a. EIN:	123456789	
* b. UEI:		
	n responsible for this submission:	
* a. Name:	Craig	
* b. Title:	Director	
* c. Phone:	(555)555-55555	
Extension:		
d. Fax:	()·	
* e. Email:	user@state.gov	

Program Information

To access the Program Information section, select "Program Information" under the "Recipient Report Navigation" header in the Navigation panel on the left side of the screen. This section details every organization funded to provide services with your grant during the reporting period as listed in your contracts in the GCMS. Review the list of your service providers that were active during the reporting period.

Figure 12. RSR Recipient Report: Screenshot of the Program Information Section

$\rightarrow c$					\$
Progra	m Information				
ne "Search xempt colu	Contracts" link under th	at had a contract with your organization during the reporting peri re Manage Contracts heading in the left menu. If a provider lister ation for the exemption in the text box that is displayed. NOTE: T	d will not submit a RSR Provider Repor	t for the repo	orting period, select the checkbox in the
Warni	ng Reg Code	Provider Name	E	kempt	Exemption Justification
-	12345	Health and Happiness Clinic			
	Eunded Convision H	ousing, Medical Case Management, including Treatment Adherer	nce Services, Medical Transportation, I	Mental Healt	h Services, Psychosocial Support
RWHA Service					
Service		City Health Department			
Service	s 67890 P Funded Services: Er	City Health Department mergency Financial Assistance, Housing, Other vices (Program Income and Pharmaceutical Rebates): Emerg			
Service	s 67890 P Funded Services: Er	mergency Financial Assistance, Housing, Other			

Select the "+/- (Expand/Collapse)" icon to view the funded services for each organization (Figure 12). The list should display all the services that each agency was funded to provide with your grant funding. Confirm the list of funded services for each organization is accurate and complete.

If you need to make any updates to the information in this section, you must make those changes to the associated contract(s) in the GCMS (see <u>Reviewing and Verifying</u> <u>Your Contracts in the GCMS</u>). If you make any updates to your contracts in the GCMS after starting your RSR Recipient Report, you must synchronize those changes to fully integrate them into your report.

Figure 13. RSR Recipient Report: Screenshot of the Program Information Section with Synchronization Warning

•••								
$\leftarrow \rightarrow C$					*			
RSR Recipient Report					Your session will expire in: 29:55			
Warning: The program information displayed below does not match the program information in the Grantee Contract Management system (GCMS). Click the provider name listed in blue font below or select the icon in the "Warning" column below to review the updates for each provider and, if correct, synchronize the information. To synchronize program information across all providers, click the "Synchronize All" button. Health and Happiness Clinic (Modified) Synchronize All								
▼ H76HA00000 : Health	▼ H76HA00000 : Health and Happiness Clinic							
Report ID: 123456		Status: Working		Due Date: 3/25/	2024 6:00:00 PM			
Report Period: RSR 2023 A	nnual	Last Modified Date: 1/18/2023 3:40:47	PM	Last Modified E	by: user@healthandhappiness.org			
Access Mode: ReadWrite		UEI: AB1CDE23FGH4		Locked By: use	r@healthandhappiness.org			
Program Information This item lists all of the agencies that had a contract with your organization during the reporting period. Verify the list is accurate. If a provider is missing, revise your list of contracts by selecting the "Search Contracts" link under the Manage Contracts heading in the left menu. If a provider listed will not submit a RSR Provider Report for the reporting period, select the checkbox in the Exempt column and enter a justification for the exemption in the text box that is displayed. NOTE: The exempt checkbox may only be selected if the organization's Provider Report is in "Not Started" or "Working" status.								
Warning	Reg Code	Provider Name		Exempt	Exemption Justification			
+ 🔔	12345	Health and Happiness Clinic	(
Cancel					Save			

When you have pending contact changes to synchronize, you will see a yellow warning banner at the top of the page (Figure 13). Select the "Synchronize All" button to synchronize all changes at once or select each agency's name in blue to synchronize contracts individually. On the next page (Figure 14), review the list of changes to your contract(s) and select the "Synchronize" button to accept the changes and incorporate them into your RSR Recipient Report.

Figure 14. RSR Recipient Report: Screenshot of the Synchronization Confirmation Page

\rightarrow C (*
R Recipient Re	eport			Your session will expire in: 29
H76HA00000 : I	Health and Happiness Clinic			
Report ID: 123456		Status: Working		Due Date: 3/25/2024 6:00:00 PM
eport Period: RSR	R 2023 Annual	Last Modified Dat	te: 1/14/2023 3:40:47 PM	M Last Modified By: user@healthandhappiness.org
Access Mode: Read	dWrite	UEI: AB1CDE23F0	GH4	Locked By: user@healthandhappiness.org
Start Date: End Date:		5/1/2023 4/30/2024		
Health and H	Happiness Clinic (Contract ID: 987654)			
		1/30/2024		
	Service Name		Funding Type	
	Administrative or technical support		RWHAP	
-	Outpatient/Ambulatory Health Services		RWHAP	
Unchanged	Home Health Care Mental Health Services		RWHAP	
Upphanged	Medical Case Management, including Treate	aant Adharanca Sanuicas	RWHAP	
-		IGHT AUTOLOGICE OGLAICES	RWHAP	
Unchanged				
Unchanged Unchanged	Child Care Services		RWHAP	
Unchanged Unchanged Unchanged	Child Care Services Medical Transportation		RWHAP	
Unchanged Unchanged Unchanged Unchanged	Child Care Services		RWHAP RWHAP RWHAP	

Provider Exemptions

If you need to exempt a provider from reporting, check the box in the "Exempt" column, and enter a brief explanation for the exemption. Your exemption comment should contain one or more of the criteria mentioned below. If you make any edits to this section, click "Save" at the bottom of the page to save your changes before navigating away.

Recipients may exempt providers from completing a separate Provider Report if they meet one or more criteria:

- They submit only vouchers or invoices for payment (e.g., a taxicab company that only provides transportation services)
- They do not see clients on a regular and sustained basis (e.g., on an emergency basis only)
- They offer services to clients on a "fee-for-service" basis
- They provide only laboratory services to clients
- They received less than \$10,000 in funding during the reporting period (January 1–December 31)
- They see a small number (1–25) of RWHAP clients

- They did not provide services during the reporting period (January 1– December 31)
- They are no longer funded by the recipient
- They are no longer in business

Recipients should contact their project officer for questions about exemption requirements.

If a provider has multiple recipients, they all must mark the provider as "Exempt" for the provider to be considered exempt from reporting.

Exempting a provider does not exempt the recipient from collecting and reporting that provider's data on their behalf. Recipients must ensure that exempted providers' data are still reported to HRSA HAB. If a provider meets one or more of the criteria above and a recipient is considering exempting them, they have the following options:

- Do not exempt the provider and complete their Provider Report on their behalf: Recipients may complete the Provider Report for their providers, including uploading their client-level data. In this case, recipients do not select the "Exempt" checkbox and simply complete the Provider Report using the instructions in <u>Completing the RSR Provider Report</u>.
- Exempt the provider and include the exempted provider's data with their own RSR data: This option makes the most sense when there are multiple exempt providers or an exempted provider's data are not easily separated. Recipients can include all exempted providers' data in a single RSR Provider Report of their own. In this case, all of the provider's recipients must mark the provider as exempt.
 - When exempting a second-level provider, the second-level provider's data must be included in the associated subrecipient's (i.e., fiscal intermediary provider) Provider Report. In this case, the recipient will select the "Exempt" checkbox for the second-level provider.
 - Recipients may also mark organizations providing only administrative and technical services as exempt. In this case, there are no clientlevel data to report but the recipient must still submit the provider's report using the instructions below.

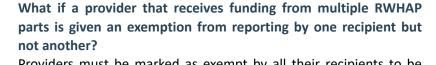


For assistance setting up your contracts to support reporting for exempted providers, contact RWHAP Data Support by phone at 1-888-640-9356 or via email at <u>RyanWhiteDataSupport@</u><u>wrma.com</u>.

When a recipient exempts a provider, the exempted provider's RSR Provider Report must still be submitted. While the majority of the report may be left blank, recipients must still complete the Service Delivery Sites section of the Provider Report (see <u>Service Delivery Sites</u> for further instructions) and confirm that the information there is accurate and up to date.

Certain organizations may not be given an exemption. Recipients are not able to exempt themselves or another recipient-provider. Additionally, providers that are both a subrecipient and a second-level provider may not be given an exemption.

Providers that only provide laboratory services and no other services may be exempt from reporting. However, HRSA HAB requires providers that offer laboratory services among other services to report laboratory service data under Outpatient/ Ambulatory Health Services, even if a client only received the laboratory services and no other service.



Providers must be marked as exempt by all their recipients to be considered exempt from reporting. If your provider is funded by other recipients, you will need to coordinate with those other entities to ensure that all are in agreement regarding the exemption. If one or more recipients do not agree to exempt the provider, then the provider will still need to complete the RSR Provider Report.



I have a provider that has been exempted by all recipients that fund the agency. Why is there a report in "Not Started" status for the provider?

If a provider has been exempted by all recipients, there will still be an exempt Provider Report that must be submitted and accepted by all recipients. While the majority of the report may be left blank, the Service Delivery Sites section of the report should still be reviewed and updated.

?

A provider is funded for Outpatient/Ambulatory Health Services and provides laboratory services. Are they exempt from reporting the laboratory services?

Laboratory services are considered an activity of the Outpatient / Ambulatory Health Services category. Therefore, the agency would report laboratory services data under Outpatient/Ambulatory Health Services, even if a client only received the laboratory services and no other Outpatient/Ambulatory Health Services activity was included.

Validating the Recipient Report

Once you have completed both sections of the RSR Recipient Report, the next step is to validate the report. To do that, select "Validate" under the "Recipient Report Actions" header in the Navigation panel on the left side of the screen.

The system will display a message letting you know that the validation request is processing. Wait a few minutes and then refresh the page by selecting "Validate" again. Once completed, the system will display either a green "Congratulations" message or a table of validation results (Figure 15). If you receive the "Congratulations" message, then your report does not have any validation issues to address, and you can advance to certifying it.

Alternatively, validation results are sorted into three categories as detailed below:

- Errors must be corrected. You are not able to certify your report with an error.
- Warnings should be corrected whenever possible, but if you are unable to, you may still certify your report with a warning by adding a comment to your validation results that explains your agency's situation as it relates to the validation message. To add a comment to a warning:
 - Select "Add Comment" under the "Actions" column to the right of the warning validation.
 - A new window will appear for you to enter your comment.
 - When finished, select "Save" at the bottom of the text box.
- Alerts should also be corrected whenever possible, but if you are unable to, you may still certify your report with an alert without taking any further action. However, it is highly recommended to correct all validation issues before certifying whenever possible.

If you make any changes to your report after validating, you must validate your report again before you are able to certify.

•••							
$\leftarrow \rightarrow C$							*
NAVIGATION «	RSR Recipient Report H76HA00000 : Health :	and Happiness Clinic				Your session will e	xpire in: 29:23
Recipient Report	Report ID: 123456 Report Period: RSR 2023 An Access Mode: ReadWrite		Status: Working Last Modified Date: 1/14/2023 3:40:47 PM UEI: AB1CDE23FGH4	Due Date: 3/25/2024 Last Modified By: use Locked By: user@he	er@healtha	andhappiness.org	
Recipient Report Navigation							
Recipient Report Actions	Validation Results		tact the help desk if you have questions about any of the validation results.				
Validate Certify Request	Row Check No	Message			Level	Comment Count	Action
Decertification	1 196	A response is required for Q#4, organization	n received a Minority AIDS Initiative designation for the reporting period.		Error	0	

Figure 15. RSR Recipient Report: Screenshot of the Validation Results Page

Certifying the Recipient Report

After you have validated your report and responded to any validation issues, the next step is to certify your report. In the Navigation panel on the left side of the screen, select "Certify" under the "Recipient Report Actions" header. On the next page (Figure 16):

- Enter a comment in the text box with any meaningful feedback you have about the submission process.
- Check the box under the comment box indicating that you certify that the data in the report are accurate and complete.
- Select the "Certify Report" button at the bottom of the page.

Your RSR Recipient Report will then advance to "Certified" status. Your report must be in "Submitted" status by the final deadline. To advance your report to "Submitted" status, you must accept all RSR Provider Reports associated with your grant. For instructions on accepting a Provider Report, please see <u>Accepting the Provider Report</u>.

Make sure your RSR Recipient Report has been certified before the Recipient Report deadline. Your providers will not be able to submit their RSR Provider Reports if your Recipient Report has not been certified.

If you need to make edits to your Recipient Report after it has been certified, reach out to RWHAP Data Support for assistance at 1-888-640-9356 or via email at <u>RyanWhiteDataSupport@</u> wrma.com.

Figure 16. RSR Recipient Report: Screenshot of the Certify Report Page

•••	
$\leftarrow \rightarrow \mathbb{C}$	*
A field with an asterisk * before it is a required field.	
Please enter comments regarding your certification.	
* Comments	
222 品 9 ・ ℃ ▼ 品 島 * 1 = = = = = = = = = = = = = = = = = =	
B I ∐ 12px - A - 3 - 1 ⊡ 🕑 🐡 🖳	
✓ Design Q Preview	
Characters remaining: 3000	
I certify that the data in this report is accurate and complete. I understand that reporting accurate and complete data is a condition of this grant award and is subject to federal au	dit.
Certify Report	

Frequently Asked Questions About the RSR Recipient Report

Are recipients able to access previous years' submissions to review the data submitted for the RSR Recipient Report?

Recipients can review previously submitted Recipient Reports in the RSR web system at any time. To access these reports, search for the applicable year's report in the EHBs. If you need further assistance searching for these reports, contact <u>RWHAP</u> <u>Data Support</u>.

We are a RWHAP Part C and D recipient; we are also a RWHAP Part A subrecipient. We do not have any subrecipients and use our funding to provide services to clients. What components of the RSR do we have to complete?

You must submit two RSR Recipient Reports, one for your RWHAP Part C grant and one for your RWHAP Part D grant. You also must complete one RSR Provider Report that includes data on all the services your agency is funded to deliver. As part of your Provider Report, you must submit client-level data that includes one record for each eligible client that received a service during the reporting period that you were funded to provide.

Are agenicies that are only funded by RWHAP Part B Minorty AIDS Iniative dollars required to submit the RSR?

A Part B Minority AIDS Iniative (MAI) funded subrecipient may report on the RSR if the service they are providing fits within a service category definiton listed in <u>PCN</u> <u>16-02</u>. If the service does not meet the criteria, you should not report the RWHAP Part B MAI service on the RSR.

Is information for RWHAP-related funded (program income or pharmaceutical rebates) services required in my Recipient Report?

Yes. You should include your organization's RWHAP-related funded services (including program income and pharmaceutical rebates) in your RWHAP contracts in the GCMS and your Recipient Report. Do not include funding amounts for RWHAP-related funded services in your contracts.

I contract with one of my subrecipients to provide AIDS Drug Assistance Program (ADAP) services only. Will this subrecipient submit an RSR?

No. This subrecipient is not required to submit an RSR. ADAP services are reported on in the ADAP Data Report (ADR).

Our organization contributes some of our RWHAP grant to the state's RWHAP Part B ADAP. Should I include a contract with the state (or its RWHAP ADAP contractor) on my contract list?

RWHAP Part A, C, and D recipients should enter a contract into the GCMS for any of their grant funding contributed to the state's RWHAP Part B ADAP. RWHAP Part B and B Supplemental recipients should **not** enter a contract into the GCMS for any of their grant funding given to their ADAP. However, agencies that are only funded for ADAP services are not required to submit an RSR. Contracts funded only for ADAP services will not populate in your RSR Recipient Report. ADAP funded services are reported on the ADR.

I am a recipient and have a contract with a fiscal intermediary. Do I list second-level provider services in the fiscal intermediary contract?

No. First, create a contract for the fiscal intermediary in the GCMS. On question 5 of the contract, indicate that the subrecipient is a fiscal intermediary. Then, create a separate contract for the second-level provider. Under question 6 in the GCMS, indicate "Yes," and select the fiscal intermediary that funds the organization. The services that the second-level provider is funded for should be included in the second-level provider's contract.

The services listed for one of my subrecipients are not correct. Where can I edit the services?

You must make any required updates to the contract in the GCMS. Select "Search Contracts" to enter the GCMS, search and select the associated contract, make any updates as necessary, and synchronize your report. As a reminder, verify contracts before starting the Recipient Report to avoid the need to synchronize the data.

I have already certified my Recipient Report, and I am no longer able to make any changes. What do I need to do?

You are not able to make changes to your Recipient Report while it is in "Certified" status. For assitance making changes to your report after it has been certified, contact RWHAP Data Support at 1-888-640-9356 or via email at <u>RyanWhiteDataSupport@wrma.com</u>.

Do I need to complete a Recipient Report for my EHE initiative funding?

Yes. Recipients must complete a separate Recipient Report for each grant that they receive from HRSA HAB including RWHAP Parts A, B, B Supplemental, C, and D, as well as EHE initiative awards.

We are a RWHAP Part B Supplemental recipient but all of our award funding is given to the ADAP. How should we complete the RSR Recipient Report?

When all grant funding is given to the ADAP, there are no services to report on the RSR but it still must be submitted. To certify your Recipient Report, there must be at least one contract listed in the Program Information section of the report. Enter a single contract with your own agency and select one of the administrative services in question 8 of the Contract Details page.

RSR Provider Report

The Provider Report is a collection of basic information about the provider and the services the provider delivered. All agencies that provide services using RWHAP funding, RWHAP-related funding (including program income and pharmaceutical rebates), and/ or EHE initiative funding are required to complete an RSR Provider Report.

Multiply funded providers should include data from all of their funding sources in a single RSR Provider Report.

Unless exempted, all provider agencies are expected to complete their own reports to confirm that their data accurately reflect their program and the quality of care their agency provides.

The RSR Provider Report is divided into sections as shown below and will be explained in further detail in the upcoming parts of this manual:

- <u>General Information</u>: Basic information about the provider organization such as the mailing address, organization contacts, and service delivery sites.
- <u>Program Information</u>: Additional information about the provider and their services as well as questions regarding medication assisted treatment (MAT) for opioid use disorder.
- <u>Service Information</u>: Details the services the provider was funded to provide.
- <u>HC&T Information</u>: Aggregate data on HIV counseling and testing (HC&T) activities.
- <u>Clients by ZIP Code</u>: Aggregate data on the number of clients residing in each ZIP code.
- <u>Import Client-level Data</u>: Report section where providers upload their client-level data (CLD) file.

Accessing the RSR Provider Report

Providers must access and complete the 2023 RSR Provider Report via the HRSA Electronic Handbooks (EHBs). However, your access to the EHBs will differ depending on how your organization is categorized:

• **Recipient-Providers**: These are organizations that receive a RWHAP and/or EHE initiative award directly from HRSA HAB. Users from these organizations will access the HRSA EHBs through the Applicant/Grantee portal and locate their 2023 RSR deliverable in their organization's list of Performance Reports.

 Provider Only Organizations: These are agencies that do not receive a RWHAP or EHE initiative award directly from HRSA HAB but do receive RWHAP, RWHAPrelated, or EHE initiative funding from a recipient to provide services. Users from these organizations will access the HRSA EHBs through the Service Provider portal and enter the RSR system.

The following sections provide detailed instructions for how each type of organization will access the RSR Provider Report.

Beginning May 26, 2023, to access the EHBs, all recipients and providers must use Login.gov and two-factor authentication. For information about the new EHBs login process and Login.gov, including step-by-step instructions, a video, and FAQs refer to the EHBs Wiki Help page or check out HRSA's EHBs Login Process webinar.

Ç

For assistance with your EHBs account, call the EHBs Customer Support Center at 1-877-464-4772. For assistance with your Login. gov account, contact the Login.gov Help Center at 844-875-6446 or by <u>submitting a help ticket online</u>.



If you need assistance identifying how your agency should access the HRSA EHBs and the RSR Provider Report, contact RWHAP Data Support at 1-888-640-9356 or via email at RyanWhiteDataSupport@wrma.com.

Recipient-Providers

Recipient-providers access the HRSA EHBs through the Applicant/Grantee portal. Log in with your username, password, and selected method of two-factor authentication. Hover over the "Grants" tab at the top of the page and select "Work on Performance Report." On the next page, the "Submissions-All" page, locate your 2023 RSR deliverable and select "Start" or "Edit" under the "Options" column to the right.

You will now be in the RSR Recipient Report Inbox (for more detailed instructions on getting to this point see <u>Accessing the RSR Recipient Report</u>). To navigate to the RSR Provider Report, select "Provider Report" under the "Inbox" header in the Navigation panel on the left side of the screen (<u>Figure 17</u>).

The RSR Provider Report Inbox (Figure 18) will list all RSR Provider Reports associated with the grant number on the RSR deliverable you used to access the RSR system. To open a report, select the envelope icon under the "Action" column of the report you want to access. The first time a report is accessed, the icon will read "Create," and after the report has been started the icon will instead read "Open."



If you need help navigating the EHBs to find your RSR, call the EHBs Customer Support Center at 1-877-464-4772.

Figure 17. RSR Provider Report: Screenshot of the RSR Recipient Report Inbox

•••									
$\leftarrow \rightarrow C$									\$
NAVIGATION «	RSR Recipier	nt Report Inbo	x				1	Your sessio	n will expire in: 28
nbox 🔺	Report ID	Fund Source	Grant Number	Recipient Name	Reporting Period	Modified Date	Status	Action	Action History
Recipient Report	123456	Part C	H76HA00000	Health and Happiness Clinic	RSR 2023 Annual	1/14/2023 3:53:08 PM	Certified) Open	ö History
Check your XML	H 1	Page S	ze : 25 💌						1 items in 1 pages
Search Contracts									
earch 🔺	For help with FH	IBs contact the HR	SA Heln Desk by phor	ne at 1-877-Go4-HRSA (1-877-464-4772)	Monday through Friday 8:00	am to 8:00 nm Eastern Tin	ne. Or use the	HRSA Flect	ronic Handbooks
Recipient Reports Provider Reports	Contact Center I		submit your question	online. For questions regarding data co					

Figure 18. RSR Provider Report: Screenshot of the RSR Provider Report Inbox

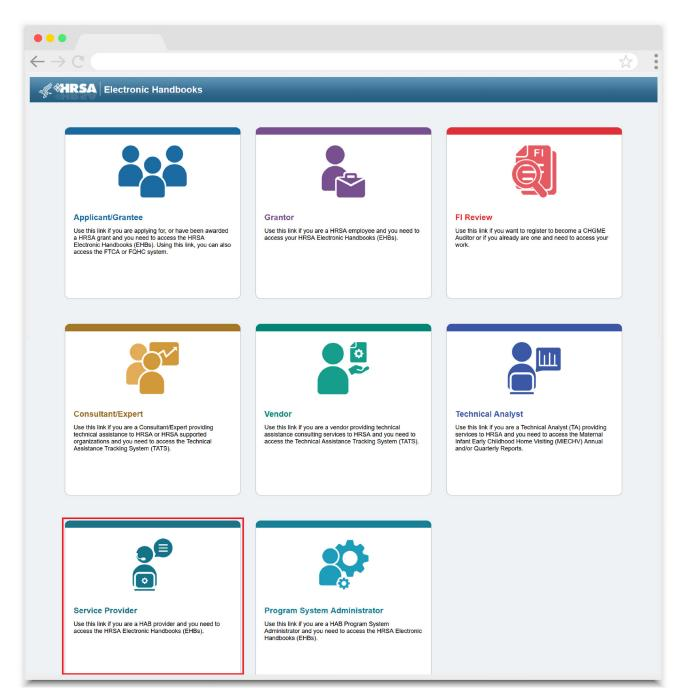
$\leftarrow \rightarrow C$									な
IAVIGATION «	RSR Provider Rep	port Inbox					You	r session	will expire in: 29
nbox 🔺	Report ID	Provider Name	Reg Code	Reporting Period	Modified Date	Status	Action	Clients	Action History
Recipient Report		Health and Happiness Clinic	12345	RSR 2023 Annual		Not Started	Create		Ö History
Check your XML		County Hospital	55555	RSR 2023 Annual		Not Started	Create		Ö History
Search Contracts		Mental Health Provider	88888	RSR 2023 Annual		Not Started	Create		Ö History
Recipient Reports		Food Bank	98765	RSR 2023 Annual		Not Started	Create		Ö History
Administration	K 4 1 > H	Page Size: 25 💌							4 items in 1 pages
Print Requests									
eferences 🔺									ooks Contact Cent

Provider Only Organizations

Organizations that are a provider only and not the recipient of any RWHAP or EHE award will access the HRSA EHBs through the Service Provider portal. To access the RSR Provider Report, follow these steps:

STEP ONE: Navigate to the <u>HRSA Electronic Handbooks (EHBs)</u>. On the Select Role page, choose the "Service Provider" box at the bottom-left side of the screen (<u>Figure 19</u>). On the next page, select the "Login" button and sign in with your username, password, and selected method of two-factor authentication.

Figure 19. HRSA Electronic Handbooks: Screenshot of the EHBs Select Role Page



If you need to create a new user account in the HRSA EHBs Service Provider portal, you will need the GUID Code for your agency. The GUID Code is a system-generated identifier unique to your organization that is used to associate a user account with a provider organization. Contact RWHAP Data Support via email at <u>RyanWhiteDataSupport@wrma.com</u> to get your agency's GUID Code.

STEP TWO: Logging in will bring you to the EHBs homepage (Figure 20). Select the "Organization" tab at the top of the page.

Figure 20. HRSA Electronic Handbooks: Screenshot of EHB Service Provider Homepage

••			
\rightarrow C (\$
Corganization Deshboards			• Support • Logor
elcome Recently Accessed Calendar What's New			
Getting Started with the Handbooks , Recommended Settings , Tour the Handbooksl	ದೆ		
Getting Started with the Handbooks		ly Recently Accessed	
Getting Started with the Handbooks , Recommended Settings Tour the Handbooks Items We Are Tracking For You		ly Recently Accessed	Display 7 15 20
Getting Started with the Handbooks			
Getting Started with the Handbooks , Recommended Settings Tour the Handbooks Items We Are Tracking For You		c .	

STEP THREE: The next page, the "My Registered Organizations – List" (Figure 21), will show all organizations that your user account is registered to. Locate the provider agency for which you would like to access the RSR Provider Report and select the "Organization Folder" under the "Options" column on the far right.

Figure 21. HRSA Electronic Handbooks: Screenshot of the My Registered Organizations – List Page

$\cdot \rightarrow C'$						\$
Grganization Dashboards						▼ Support ▼ Logo
Browse						
re here: Home » Organization » Browse						
My Registered Organizations - List						
Register to Another Organization						Detailed Vie
N (1) N Page size: 15 🔻 Go						1 items in 1 pag
	City	State	UEI	EIN	Organization Category	Options
Organization Name	City					
Organization Name	Y		Y	Y	All 🔻 🏹	

STEP FOUR: Selecting the "Organization Folder" will bring you to the "Organization Home" page (Figure 22). Select the "Access RSR (includes modules such as Check your XML HIVQM, CDR, and EHE)" link in the center of the page.

Figure 22. HRSA Electronic Handbooks: Screenshot of Organization Homepage

•••				
$\leftarrow \rightarrow \mathbb{C}$				*
ALL FUNCTIONS «	🗽 Organization Home			
Organization Overview	FAR FAR AWAY CLINIC, WASHINGT	ION, DC		
Home Profile	UEI: 12ABC345DEF6	EIN: 123456789	Organization Category: Provider Only	
Navigation Functions	▼ Provider Organizations			
Return to Organization List	Bureau Reporting System Constraints System Reporting System Report State Constraints Report State Constraints Report System Constraints Report Syst	rour XML HIVOM, CDR, and EHE)		
		+ View More		

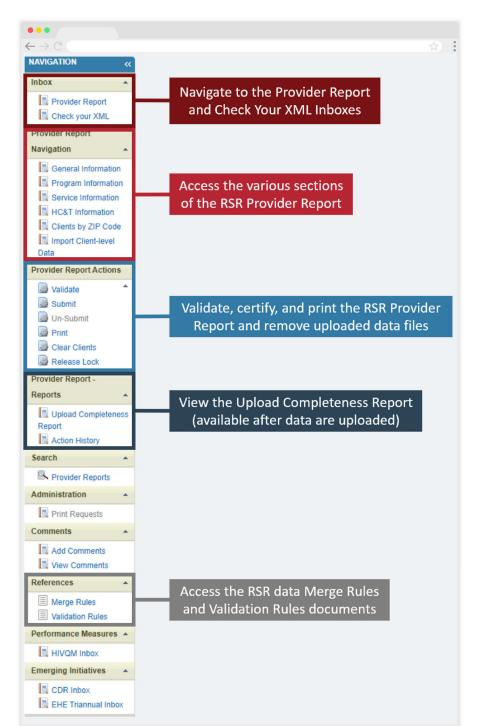
STEP FIVE: You are now in the RSR Provider Report Inbox (Figure 23). Select the envelope icon in the "Action" column to access your Provider Report.

Figure 23.	. RSR	Provider	Report	Inbox:	Screenshot	of RSR	Provider	Report Inbo	X

•••									
$\leftarrow \rightarrow C$									\$
	ectronic Handbo	oks						▼ Sup	port 👻 Logout
Crganization D	ashboards								_
Welcome Recently A	ccessed Calendar	What's New							-
NAVIGATION «	RSR Provider Rep	ort Inbox					Your	session	will expire in: 29:5
Inbox 🔺	Report ID	Provider Name	Reg Code	Reporting Period	Modified Date	Status	Action	Clients	Action History
Provider Report Check your XML		Far Far Away Clinic	12345	RSR 2023 Annual		Not Started	Create	0	Ö History
Search 🔺	H ◀ 1 → H	Page Size: 25 💌							1 items in 1 pages
Reports									
Administration									
Print Requests		tact the HRSA Help Desk by phone at 1							
References 🔺		nter help request form to submit your qu VhiteDataSupport@wrma.com	lestion online. For q	uestions regarding data cor	ntent and/or reporting req	uirements, p	lease contac	t Data Sup	port at 1-888-640-
Merge Rules		inter and appendig in the contract of the							
Validation Rules	Logged in as: Provider The HAB Web Application	ns also require Adobe Acrobat Reader 5	or higher installed o	n your PC. To download Ad	lobe Acrobat Reader, clic	k 👃			
Performance Measures 🔺				,					
HIVQM Inbox									
Emerging Initiatives									
CDR Inbox									
📕 EHE Triannual Inbox									
								_	

Completing the RSR Provider Report

Opening the Provider Report will take you to the first section of the report, General Information. You can navigate through each section of the Provider Report and all report actions using the Navigation panel on the left side of the screen (Figure 24). Complete each section of the report before validating and submitting it. Once the Provider Report has been submitted, it must then be accepted by all recipients that fund the provider, after which it will advance to "Submitted" status.





General Information

The General Information section of the RSR Provider Report is populated from your agency's Organization Profile and Service Delivery Sites in the HRSA EHBs. Review the information here for accuracy and completeness. Any necessary updates must be made directly to this section.

Select the "Update" links to the right of the Organization Details and Provider Profile Information headers to make changes to those sections, respectively. To add a new contact, select the "Add Contact" button below the Organization Contacts table. To edit or delete an existing contact, select the "Edit" or "Delete" option in the Organization Contacts table in the Actions column.

Figure 25: HRSA Electronic Handbooks: Screenshot of the Organization Home Page

\rightarrow C ^{\circ}							
neral Infor	mation						
organization data ι	updated within the RSR Pr	ovider Report must also be u	updated in the Provider Organization Profile	to ensure these (changes are reflected in th	he future reports.	
Organization D	etails Update						
EIN: UEI: Mailing Address	12AB0 888 5t	123456789 12ABC345DEF6 888 5th St NE Washington, DC 20002-4322					
							_
-	ontacts Title	Phone Number	Email	FAX	Is Primary POC	Actions	
Drganization C Name Shrek Steig		Phone Number (123) 456-7890	Email ssteig@farfarawayclinic.org	FAX	Is Primary POC Yes	Actions Edit Delete	
Name Shrek Steig	Title	(123) 456-7890		FAX	-		ıct
Name Shrek Steig	Title Program Director	(123) 456-7890	ssteig@farfarawayclinic.org	FAX	-	Edit Delete	ıct
Name Shrek Steig Provider Profile	Title Program Director	(123) 456-7890	ssteig@farfarawayclinic.org	FAX	-	Edit Delete	ıct

Recipients filling out this section for any of their providers should make sure that the information included here is indicative of their provider and not the recipient organization. Any changes made to the Organization Details, Organization Contacts, or Provider Profile Information will be automatically applied to the provider's Organization Profile in the HRSA EHBs.

The following fields are included in the General Information section (Figure 25) of the Provider Report:

Organization Details

- EIN: The provider's Employer Identification Number.
- UEI: The provider's Unique Entity Identifier (UEI) is a 12-character alphanumeric ID assigned to an entity by SAM.gov.
- Mailing Address: The provider's main mailing address.

Ç

If you need assistance with your agency's UEI, contact RWHAP Data Support for assistance at 1-888-640-9356 or via email at <u>RyanWhiteDataSupport@wrma.com</u>.

Organization Contacts

- Organization Contacts lists relevant contacts for the provider organization. The fields included for each contact include:
 - Name
 - Title
 - Phone Number
 - Email
 - FAX
 - Is Primary POC: Is the specified contact the primary point of contact for the provider agency?

Provider Profile Information

- **Provider Type** (select only one): Select the provider type that best describes your agency.
 - Hospital or university-based clinic includes ambulatory/outpatient care departments or clinics, emergency rooms, rehabilitation facilities (physical, occupational, speech), hospice programs, substance use disorder treatment programs, sexually transmitted diseases clinics, HIV/AIDS clinics, and inpatient case management service programs.
 - Publicly funded community health center includes community health centers, migrant health centers, rural health centers, and homeless health centers.
 - Publicly funded community mental health center is a communitybased agency, funded by local, state, or federal funds, that provides mental health services to low-income people.
 - Other community-based service organization includes nonhospitalbased organizations, HIV/AIDS service and volunteer organizations, private nonprofit social service and mental health organizations, hospice programs (home and residential), home health care agencies, rehabilitation programs, substance use disorder treatment programs, case management agencies, and mental health care providers.
 - Health department includes state or local health departments.
 - Substance use disorder treatment center is an agency that focuses on the delivery of substance misuse treatment services.
 - Solo/group private medical practice includes all health and healthrelated private practitioners and practice groups.
 - Agency reporting for multiple fee-for-service providers is an agency that reports data for more than one fee-for-service provider (e.g., a state operating a reimbursement pool).
 - People Living with HIV (PLWH) coalition includes organizations that provide support services to individuals and families affected by HIV and AIDS.
 - VA facility is a facility funded through the U.S. Department of Veterans Affairs.
 - **Other provider type** is an agency that does not fit the agency types listed above. If you select "Other facility," you must provide a description.

- Section 330 funding received: Section 330 funds community health centers, migrant health centers, and health care for the homeless. Section 330 of the Public Health Service Act supports the development and operation of community health centers that provide preventive and primary health care services, supplemental health and support services, and environmental health services to medically underserved areas/populations. Indicate if you received such funding during the reporting period.
 - Yes
 - No
 - Unknown
- **Ownership Type** (select only one):
 - Public/local is an organization funded by a local government entity and operated by local government employees. A local health department is an example.
 - Public/state is an organization funded by a state government entity and operated by state government employees. A state health department is an example.
 - Public/federal is an organization funded by the federal government and operated by federal government employees. A VA hospital is an example.
 - **Private, nonprofit** is an organization owned and operated by a private not-for-profit entity. A nonprofit health clinic is an example.
 - Private, for-profit is an organization owned and operated by a private entity, even though it may receive government funding. A privately owned hospital is an example.
 - Unincorporated is an agency that is not incorporated.
 - **Other** is an agency other than those listed above.
- Faith-Based Organization: Indicate whether your organization considers itself faith-based.
 - Yes
 - No
- Part of a real-time electronic data network: A real-time electronic data network allows clients' health information to be shared and managed by an authorized group of providers. It is a network of electronic health information systems, typically with all data stored on a central server.
 - No
 - Yes
 - Unknown

Service Delivery Sites

The Service Delivery Sites section lists the locations where clients can access services provided by your agency. If the provider delivers client services, at least one service delivery site should be listed, even when the service delivery address matches the provider's mailing address. The information in this section is used to help clients access services, so be certain that it is accurate and complete. Be sure to list all sites where clients can access RWHAP, RWHAP-related, or EHE initiative-funded services.

Select the "Edit" link in the "Actions" column to make changes to an existing site or add a new site by selecting the "Add a Site" button. You can also remove a site by selecting the "Delete" link in the "Actions" column.

If a recipient is submitting the RSR Provider Report for an exempt provider, they must still fill out the Service Delivery Sites section of the report for the provider.

Agencies are also able to link service delivery sites to multiple reports. When entering a service delivery site, a system prompt will appear when the site name and/or address matches an existing service delivery site in the system. This prompt will display existing site name and address combinations. If you choose an existing combination, the existing site record will be associated with the Provider Report. Alternatively, you can enter a new site name and address combination to create a new site record.

Figure 26. HRSA Electronic Handbooks: Screenshot of the Service Delivery Sites

add a service delivery site.
add a service delivery site
add a service delivery site
Phone Actions
Number
(123) 555-5555 Edit Delete
atory Health Services, Psychosocial
(888) 888-8888 Edit Delete

The following fields are included in the Service Delivery Sites section:

- Name: The name of the individual provider site.
- Address (including City, State, and ZIP): The address of the site where clients can receive services.
- Phone Number: The phone number of the site that clients should call to access services.
- Website URL: A web address related to the site.
- Hours of Operation: The hours that a client can access services at this site. Hours of Operation is a text field where you can enter any details as needed to best describe the site's operating hours.
- Services Provided at This Site: The services that clients are able to access at the specific site. Please make sure that all RWHAP, RWHAP-related, and EHE initiative-funded services are listed for one or more sites.

Once you have entered all required information, select "Save" at the bottom of the screen.

Program Information

The Program Information section of the RSR Provider Report contains additional questions about your organization, its funding sources, and your organization's utilization of medication-assisted treatment (MAT) to treat opioid use disorder. Confirm that all required fields are complete and then select the "Save" button at the bottom-right of the screen.

Contact Information

Contact information of person responsible for this submission: Enter the primary contact person for the RSR Provider Report. Please ensure the information here is accurate as HRSA HAB's TA providers use the contact details in this section to reach out regarding any questions or concerns with the Provider Report submission. The fields included are:

- Name
- Title
- Phone
- Extension
- Fax
- Email

Clinical Quality Management Program Status

Select the status of your agency's clinical quality management program (select only one): Further information on clinical quality management can be found in <u>PCN #15-02</u> available on the HRSA HAB website.

- Clinical quality management program initiated this reporting period
- Previously established clinical quality management program
- Previously established program with new quality standards added this reporting period
- Do not have a clinical quality management program

Figure 27. RSR Provider Report: Screenshot of the Contact Information and Clinical Quality Management Program Status

•••		
$\leftarrow \rightarrow \mathbb{C}$		*
Program Informa	tion	
A field with an asterisk 🕇 b	efore it is a required field.	
1. Contact information of	f person responsible for this submission:	
* a. Name:	Shrek Steig	
* b. Title:	Project Director	
* c. Phone:	(123) 456-7890	
Extension:		
d. Fax:	()	
* e. Email:	ssteig@farfarawayclinic.org	
 2. Select the status of year 	our agency's clinical quality management program.	
 Clinical quality ma Previously established 	nagement program initiated this reporting period shed clinical quality management program shed program with new quality standards added this reporting period	
	ical quality management program	

Funding Source Certification

This section lists all of your agency's sources of RWHAP, RWHAP-related, and EHE initiative funding (Figure 28). Select the "+/- (Expand/Collapse)" icon to view the services funded through each funding source. Review the information in this list and verify that it is accurate by checking the box under the funding source table.

If a funding source is missing or the services listed are inaccurate, contact your recipient and ask them to amend their contracts in the web system. If a recipient that did not fund your organization is listed in your report, contact RWHAP Data Support for further assistance at 1-888-640-9356 or via email at <u>RyanWhiteDataSupport@wrma.com</u>.

Figure 28. RSR Provider Report Online Form: Screenshot of the Funding Source Certification

	cy's sources of Ryan White HIV/AIDS Program (RWHAP) 1	funding, including EHE and CARES Act, and RWHAP-rela		
acoutical Robates) fund			ited (Program Income and	1
accouncer (Cobates) fund	ding. Please verify that this list is accurate. If a funding sou	rce is missing, contact your recipient and ask them to add	your agency to their list of	đ
ctors. If a recipient that	did not fund your organization is listed, contact Ryan White	e HIV/AIDS Program Data Support for assistance.		
unding Source	Recipient Name	Funded Through	Grant Number	Exem
'art B	State Health Department		X07HA00000	No
WHAP Funded Service	es: Administrative or technical support. Food Bank/Home [Delivered Meals, Medical Case Management, including Tre	eatment Adherence Servi	es. Ment
WHAP-Related Funded	1 Services (Program Income and Pharmaceutical Reba	tes): Housing, Medical Transportation, Substance Abuse	Outpatient Care	
L have reviewed my	agency's list of Ryan White HIV/AIDS Program funding sou	irces and certify that the list is accurate		
	anding Source art B WHAP Funded Service salth Services, Outpatie WHAP-Related Funded	Aunding Source Recipient Name art B State Health Department WHAP Funded Services: Administrative or technical support, Food Bank/Home Dealth Services, Outpatient/Ambulatory Health Services WHAP-Related Funded Services (Program Income and Pharmaceutical Rebation)	art B State Health Department WHAP Funded Services: Administrative or technical support, Food Bank/Home Delivered Meals, Medical Case Management, including Tre- salth Services, Outpatient/Ambulatory Health Services WHAP-Related Funded Services (Program Income and Pharmaceutical Rebates): Housing, Medical Transportation, Substance Abuse	Funded Services Recipient Name Funded Through Grant Number Yart B State Health Department X07HA00000 WHAP Funded Services: Administrative or technical support, Food Bank/Home Delivered Meals, Medical Case Management, including Treatment Adherence Services X07HA00000 WHAP-Related Funded Services (Program Income and Pharmaceutical Rebates): Housing, Medical Transportation, Substance Abuse Outpatient Care

Opioid Use Treatment

Questions 4, 5, and 6 of the Program Information section of the Provider Report all relate to your agency's usage of medication-assisted treatment (MAT) to treat opioid use disorder (Figure 29). Each field requires a response. Therefore, if your organization has no providers or clients to report, enter a "0" in that field.

For questions 4 and 5, providers should report information on all providers in the unit or subunit of their organization that are funded to provide RWHAP services (regardless of whether that unit or subunit is specifically funded to provide MAT through RWHAP).

For question 6, providers should report all eligible clients who were treated with MAT during the reporting period in the unit or subunit of their organization funded to provide RWHAP services.

- Within your organization/agency, identify the number of physicians, nurse practitioners, or physician assistants who obtained a Drug Addiction Treatment Act of 2000 (DATA) waiver to treat opioid use disorder with medications [medication-assisted treatment (MAT), e.g., buprenorphine, naltrexone] specifically approved by the U.S. Food and Drug Administration (FDA). Enter the number of the abovementioned staff who obtained the waiver in either the current year or prior years. Enter "0" if none of the abovementioned staff obtained the waiver.
- How many of the above physicians, nurse practitioners, or physician assistants prescribed MAT (e.g., buprenorphine, vivitrol) for opioid use disorders in the reporting period? Enter the number of the abovementioned staff who prescribed MAT. Enter "0" if none of the abovementioned staff prescribed MAT.
- How many RWHAP clients were treated with MAT during the reporting period? Enter the number of clients treated. Enter "0" if no clients were treated.

Figure 29. RSR Provider Report Online Form: Screenshot of the Opioid Reporting Questions

$\leftrightarrow \rightarrow C$	*
* 4. Within your organization/agency, identify the number of physicians, nurse practitioners, or physician assistants who obtained a Drug Addiction Treatment Act waiver to treat opioid use disorder with medications (medication assisted treatment [MAT], e.g. buprenorphine, naltrexone) specifically approved by the U.S. Food an Administration (FDA):	
* 5. How many of the above physicians, nurse practitioners, or physician assistants prescribed MAT (e.g. buprenorphine, naltrexone) for opioid use disorders in th period?	e reporting
* 6. How many RWHAP eligible clients were treated with MAT during the reporting period?	

Service Information

The Service Information section of the RSR Provider Report is divided into two parts: the provider's funded services (Figure 30) and additional services (Figure 31). The funded services are separated into four tables: Administrative and Technical Services, Core Medical Services, Support Services, and EHE Initiative Services.

Each table will list the services the provider was funded to provide as entered by their recipient(s) in their RSR Recipient Report(s) and includes all RWHAP, RWHAP-related, and EHE initiative (including EHE initiative carryover) funding sources. Review the services in these tables and select the checkbox in the "Delivered" column for each service that your agency provided using RWHAP, RWHAP-related, or EHE initiative funding during the reporting period. If a service category that was funded by your recipient is missing, contact the appropriate recipient to have it added to your report.

The Additional Services table at the bottom of the page is for providers who generate their own RWHAP-related funding (including program income and pharmaceutical rebates). Providers who generate their own RWHAP-related funding can select any additional services in this table that they deliver using that funding. Do not select any services in this table that are delivered solely with non-RWHAP or non-EHE funding sources.

Once you have finished marking your services, select the "Save" button at the bottom-right of the page.

The Additional Services table is only for services provided with the provider's own RWHAP-related funding (including program income and pharmaceutical rebates). Do not select services in this table that your organization delivers only with non-RWHAP or non-EHE funding sources.

Figure 30. RSR Provider Report: Screenshot of the Service Information Funded Services



Service Information

A field with an asterisk * before it is a required field.

* 7. Below is a list of all Ryan White HIV/AIDS Program services that were funded fully or partially using RWHAP funding, including EHE and CARES Act, and RWHAP-related (Program Income and Pharmaceutical Rebates) funding. Select the services that were delivered by your agency during the reporting period even if other funding streams in addition to the RWHAP funding, including EHE and CARES Act, and RWHAP-related funding were used to fund the service.

Administrative and Technical Services

RWHAP Funding	EHE Funding	CARES Act Funding	Delivered	Service Category
				Planning or evaluation
				Quality management

Core Medical Services

RWHAP Funding	RWHAP-Related Funding (Program Income and Pharmaceutical Rebates)	EHE Funding	EHE Carryover Funding	CARES Act Funding	Delivered	Service Category
 Image: A set of the set of the		\checkmark	\checkmark			Mental Health Services
						Outpatient/Ambulatory Health Services
						AIDS Pharmaceutical Assistance
						Health Insurance Premium and Cost Sharing Assistance for Low-Income Individuals
						Medical Case Management, including Treatment Adherence Services

Support Services

RWHAP Funding	RWHAP-Related Funding (Program Income and Pharmaceutical Rebates)	EHE Funding	EHE Carryover Funding	CARES Act Funding	Delivered	Service Category
						Non-Medical Case Management Services
						Medical Transportation
						Referral for Health Care and Support Services
HE Initiative Services						
EHE Funding	EHE Carryover Funding	Delivered	Service Category			

Figure 31. RSR Provider Report: Screenshot of Service Information Additional Services Table

\rightarrow C (لې لې	
dditional Services	s Delivered Through Your Organization's Generated Program Income and/or Pharmaceutical Rebates	
Delivered	Service Category	
	AIDS Pharmaceutical Assistance	
	Child Care Services	
	Early Intervention Services (EIS)	
	Emergency Financial Assistance	
	Health Education/Risk Reduction	
	Health Insurance Premium and Cost Sharing Assistance for Low-Income Individuals	
	Home and Community-Based Health Services	
	Home Health Care	
	Hospice	
	Linguistic Services	
	Medical Nutrition Therapy	
	Non-Medical Case Management Services	
	Oral Health Care	
	Other Professional Services	
	Outreach Services	
	Psychosocial Support Services	
	Referral for Health Care and Support Services	
	Rehabilitation Services	
	Respite Care	
	Substance Abuse Services (residential)	

HIV Counseling and Testing Information

The HIV Counseling and Testing (HC&T) Information section of the RSR Provider Report (Figure 32) contains five questions regarding your agency's provision of HC&T services during the reporting period. You must provide aggregate data for HC&T services provided by your agency if you used RWHAP, RWHAP-related, or EHE initiative funding to deliver HC&T services. This includes funding only used for staff salaries to provide HC&T services.

Report all clients who received the service from your agency during the reporting period, regardless of payor. If your agency did not provide HC&T services during the reporting period, select "No" for question 8. The fields for questions 9-12 will then automatically be grayed out and you do not need to enter data for them.

Once you are done entering your data on this page, make sure to select "Save" at the bottom-right of the screen.



Client-level data are also required for HIV counseling and testing services provided with RWHAP, RWHAP-related, or EHE initiative funding sources. Report all eligible individuals who tested positive for HIV as part of your client-level data XML file.

Figure 32. RSR Provider Report: Screenshot of the HC&T Information Page

•••			
$\leftarrow \rightarrow C$		な	•
HIV Counseling and Testing Service Inf	ormation		
Report the number of individuals who received counseling and test	ing during the reporting period. A field with an asterisk $igstar{}$ before it is a required field.		
 * 8. Did your organization use Ryan White HIV/AIDS Program funds to provide HIV Counseling and Testing services during the reporting period? 9. Number of individuals tested for HIV: 	O Yes O No		
10. Of those tested (#9 above), number who tested NEGATIVE:			
11. Of those tested (#9 above), number who tested POSITIVE:			
12. Of those who tested POSITIVE (#11 above), number referred to HIV medical care:			
Cancel	Save		

- 8. Did your organization use RWHAP funds to provide HIV Counseling and Testing services during the reporting period? Indicate "Yes" or "No."
- **9. Number of individuals tested for HIV:** Indicate the number of people tested using an FDA-approved test during the reporting period.
- 10. Of those tested (#9 above), number who tested NEGATIVE: Of the total number tested, indicate the number who tested negative for HIV during the reporting period.
- 11. Of those tested (#9 above), number who tested POSITIVE: Of the total number tested, indicate the number who tested positive for HIV during the reporting period.
- 12. Of those who tested POSITIVE (#11 above), number referred to HIV medical care: Of the total number who tested positive for HIV, indicate how many were referred to HIV medical care.

Clients by ZIP Code

The Clients by ZIP Code section of the RSR Provider Report (Figure 33) is where providers enter aggregate data on clients served by their ZIP code of residence. Providers may manually enter the data directly onto the page or upload a file. The template file is available for download within this section of the report. In either case, the data entered in this section contain two fields:

- The ZIP code of residence.
- The number of clients residing in that ZIP code.

The clients reported in the Clients by ZIP Code section are the same clients who should be included in your client-level data file, i.e., eligible clients who received a service that your agency was funded to provide with either RWHAP, RWHAP-related, or EHE initiative funding, regardless of payor.

The total number of clients reported in the Clients by ZIP Code section should match the total number of clients reported in your client-level data file(s). You will receive a validation alert if these values do not match.

There are instances where residence information may not be available for some clients or may be more difficult to discern. Special instructions cover the following groups:

- Clients who change residential ZIP codes during the reporting period: Report the client's most recent ZIP code on file.
- Clients experiencing homelessness: Although many clients experiencing homelessness live doubled up or in shelters, transitional housing, or other fixed locations, others — especially those living on the street — do not know or will not share an exact location. When a ZIP code location is unavailable or the location offered is questionable, providers should use the service location ZIP code as a proxy.
- Clients with an unknown ZIP code: When a ZIP code location is unavailable or the location offered is questionable, providers should use the service location ZIP code as a proxy. For the small number of patients with an unknown residence and who do not have a proxy, report the client's ZIP code as "99999" to indicate the residence is unknown.

•••					
$\leftarrow \rightarrow C$					\$
Clients by ZIP Code					
Enter by hand on screen, or upload a file (see Code who received services that were funded number of clients for whom residence is not kn with the previous submission; the values will be Browse No file selected.	using RWHAP, RWHAP-related (Prog own or for whom a proxy is not availa	gram Income and Pha able, residence should	rmaceutical Rebates), and EHE initiative be reported as "99999." You can re-uplo	services funding	g. For the small
Upload File Cancel Upload Summary					
ID User # of Records	# of Failed Records	File Name	Upload Date and Time	Status	Action
Clients By Zip Code					
All Zip Code		Count of Clients			
There are no records to display.					
H 1 H Page Size: 15	•			0 ite	ems in 1 pages
Add Edit Selected Delete Selected					

Figure 33. RSR Provider Report: Screenshot of the Clients by ZIP Code Section

To upload your ZIP code data in a properly formatted .csv file, select the "Browse" or "Choose File" button, locate your data file saved on your computer, and select the "Upload File" button. The page will refresh, and you will see either a green success message or a red error message at the top of the page. If you receive an error message, correct your file based on the details in the error message and attempt to re-upload your data.

If you receive a green success message, your file will be added to the upload summary table in the center of the page. The page will automatically refresh while the system attempts to process your file. Wait until the status of your file in the upload summary table has been updated. Your file will show a status of either "Processed with no errors" or "Processed with errors." If your file has no errors, your ZIP code data will be added to the sortable table on the page. If your data file contains errors, you must correct those errors and re-upload it using the instructions above. To view the specific errors preventing your file from being processed, select the "View Validation Report" link in the upload summary table (Figure 34). The validation report will detail the specific rows and errors that must be corrected.

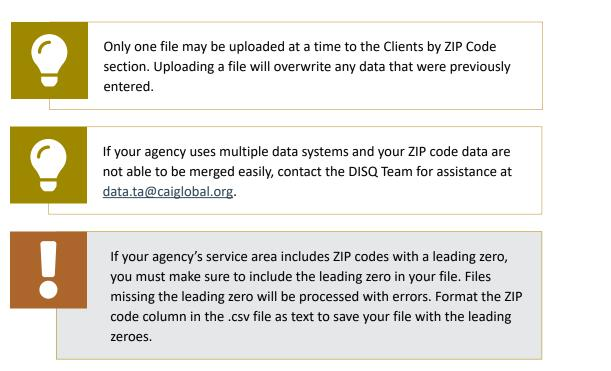


Figure 34. RSR Provider Report: Screenshot of the Clients by ZIP Code Upload Summary Table

\rightarrow							\$
Jpload	d Summary						
ID	User	# of Records	# of Failed Records	File Name	Upload Date and Time	Status	Action
	ssteig@farfarawayclinic.org	17	16	ZIPCodeData.csv	2/21/2024 4:55:18 PM	Processed with errors	View Validatio Report
12345 Clients Select All	By Zip Code	17	16	ZIPCodeData.csv Count of Clients			View Validation Report
Select All	By Zip Code	17	16				
Select All There are	By Zip Code		16			errors	

Alternatively, you may manually enter your ZIP code data directly into the Provider Report. To enter your data, select the "Add" button at the bottom of the page. On the next page (Figure 35), enter your data in the specified fields and select "Add" once you are finished.

$\begin{array}{c} \bullet \bullet \bullet \\ \leftarrow \rightarrow \mathbb{C} \end{array}$		
		*
Add ZIP Code Note: Any changes made to this page must be saved.		
Zip Code	Count of Clients	
Cancel	Add	_

Figure 35. RSR Provider Report: Screenshot of the Add ZIP Code Page

Regardless of which method you choose to add your ZIP code data to your report, the data on the page may be edited or removed as needed. To add any additional ZIP codes to your data that are not currently listed, select the "Add" button. To edit the count of clients for any ZIP code currently in the table, select the checkbox to the left for the ZIP codes you wish to modify and then click the "Edit Selected" button. To remove any ZIP codes and their associated count of clients from the table, select the checkbox for the ZIP codes you wish to remove and then click the "Delete Selected" button. You may also remove all ZIP code data from your report by selecting the "Delete All" button.

Import Client-level Data

If your agency provides direct services to clients, you must upload a client-level data file as part of your Provider Report. The client-level data file is a collection of client records that must be submitted in a properly formatted client-level data Extensible Markup Language (XML) file. For further guidance on the data elements included in the client-level data file, see <u>RSR Client-level Data</u>.

Your file should include a record for every eligible client who received at least one service that your agency was funded to provide with RWHAP, RWHAP-related, or EHE initiative funding, regardless of payor.

To upload a file, select the "Choose File" button (Figure 36), locate and select your data file saved on your computer, and finally select the "Upload File" button. The page will refresh, and your file will be added to the "Upload History" table at the bottom of the page. The system must process your data file. Wait a couple minutes and then refresh the page by selecting "Import Client-level Data" in the Navigation panel on the left side of the screen or by refreshing through your web browser. You will know your file has finished processing once it moves to "Processed" status in the "Upload History" table and has a listed value for the "Clients in File" column.

Data files must be uploaded to the RSR Provider Report. Uploading to the Check Your XML feature does not meet the reporting requirement.

Figure 36. RSR Provider Report: Screenshot of the Import Client-level Data Section

•••				
$\leftrightarrow \rightarrow C$		\$		
Client Level Data Upload If your agency provided core medical or support services during the reporting period, upload client-level data to complete your Provider Report. When your XML file is successfully processed, you can view any alerts, warnings, or errors that are in the data. You can also view the Upload Completeness Report. Select the arrow to the left of the ID number to see the Validation Report and Upload Completeness Report for each individual file that was successfully processed. To see the Validation Report and Upload Completeness Report for each individual file that was successfully processed. To see the Validation Report and Upload Completeness Report for the merged client-level data, select the links in the left navigation menu. Please note: • This feature only works with RSR client-level data XML files that conform to the RSR Client-Level Data XML Schema Definitions. The most recent RSR XML Schema Definitions are available on the TargetHIV website. • You will be unable to upload files larger than 29MB. If your client-level data XML file is larger than 29MB, please zip your file before upload. © Create Compressed Zip File				
Changes to the file status in the Upload History Table are not automatically displayed. To view real-time updates to the Uplowindow. Client Upload Select the client records that you would like to upload. You will receive an email confirmation after your records are	oad History Table, you must manually	refresh this browse		
Choose File No file chosen				
Upload File Cancel				
ID User Description Request Date Processed Date No records to display. Image: Control of the second sec	Clients in File \$	tatus		
N (1) N Page Size: 25 ▼▼	0 ite	ms in 1 pages		

Each file uploaded into the RSR system goes through an automatic schema validation check to make sure it is formatted properly. If the file is noncompliant, the RSR system will reject it, and a schema check error message will be displayed. Use the details in this error message to correct your file before attempting to reupload your data.



If you need help correcting a schema check error, contact the DISQ Team at <u>data.ta@caiglobal.org</u>. Include a screenshot of the schema check error message(s) with your email.

Extracting Your Data

Providers need to extract the client-level data from their systems into the proper XML format before the data can be submitted to HRSA HAB. Software applications that manage and monitor HIV clinical and supportive care can export the data in the required XML format. Refer to <u>RSR-Ready Data Systems Vendor Information</u> on the TargetHIV website for a list of RSR-ready vendor systems that can generate the RSR client-level data XML file. If your organization uses a custom-built data collection system, you have two options:

- Write a program that extracts the data and inserts it into an XML file that conforms to the rules of the RSR XML schema as defined in the <u>RSR Data</u> <u>Dictionary and XML Schema Implementation Guide for the Client-Level Data</u> <u>Report</u> available on the TargetHIV website. These items are updated every year.
- Use TRAX to create your client-level data XML file. TRAX was developed to help recipients and providers that do not use CAREWare, a provider data import, or another RSR-ready vendor system to create their client-level data XML file.

Ç

If you need help generating or modifying your XML file, contact the DISQ Team at <u>data.ta@caiglobal.org</u>.

Uploading Multiple Files

The RSR system allows providers to upload multiple client-level data XML files if needed (if, for example, an agency utilizes more than one data system for its multiple recipients). Follow the instructions detailed in <u>Import Client-level Data</u> to upload each file individually.

The RSR system will merge the data files together based on the system's merge logic. To review the system's merge rules, see the <u>RSR Merge Rules</u> on the TargetHIV website.

Removing an XML File

If you need to remove a client-level data file that you previously uploaded to your Provider Report, you may do so using the Clear Clients feature. In the Navigation panel on the left side of the screen, under the "Provider Report Actions" header, select "Clear Clients."

The next page (Figure 37) will display a table with all files that have been uploaded to your report. Select the checkbox on the left side of the table for each file that you wish to remove and then select the "Clear Selected File(s)" button at the bottom of the screen.

Data files are not removed from the system instantaneously. Instead, the system will create a delete request while it processes the removal of your file(s) from your report. Wait a few minutes and then refresh the page. Once your file has been fully removed from your Provider Report, both the delete request and the file itself will no longer be listed.

Figure 37. RSR Provider Report: Screenshot of the Clear Clients Page

\rightarrow	C									\$
ear C	lient F	Records								
l client rec quest.	cords that I	nave been im	ported into this report can be cle	ared by selecting) the checkboxes next to eac	ch file. Then se	ect the "Clea	r Selected File(s)"	button below to s	chedule the
									1	
Row Number	Select All	Request ID	User	Description	Organization	Clients in File	Status	Processed Date	Software System	Marked For Delete

Validating the Provider Report

Once you have completed all sections of the Provider Report and uploaded your client-level data (if necessary), the next step is to validate your report. The validation process looks for any potential issues in your Provider Report and the client-level data file.

To validate your Provider Report, select "Validate" in the left Navigation panel on the left side of the screen under the "Provider Report Actions" header. The system will display a message indicating that your validation request is processing. Wait a few minutes and refresh the page by selecting "Validate" again in the Navigation panel. Once the validation process has completed, the system will display your validation results (Figure 38).

Validation messages are divided into three categories:

- Errors must be corrected. You are not able to submit your report with an error. If an error is triggered by the Provider Report, correct the information entered in the associated section of your report. If an error is triggered by the clientlevel data, you must correct the data file and re-upload it to the system. Be sure to clear the old file by using the "Clear Clients" feature (see <u>Removing an</u> <u>XML File</u>) to prevent any potential issues.
- Warnings should be corrected whenever possible, but if you are unable to, you may still submit your report with a warning by adding a comment to your validation results that explains your agency's situation as it relates to the validation message. To add a comment to a warning:
 - Select "Add Comment" under the "Actions" column to the right of the warning validation (Figure 38).
 - A new window will appear for you to enter your comment.
 - When finished, select "Save" at the bottom of the text box.

Do not include protected health information (PHI) or disclose sensitive information when entering a warning comment. For additional information about client confidentiality and privacy, visit the <u>HHS Office of Civil Rights Health Information Privacy Page</u>.

Validation comments may not be deleted. Do not add validation comments until you are sure your data are ready to submit. If you have added a comment that you would like disregarded, add an additional comment with the correct explanation to the same validation message.

• Alerts should also be corrected whenever possible, but if you are unable to, you may still submit your report with an alert without taking any further action. However, it is highly recommended to correct all validation issues before submitting whenever possible.



If you have questions about a validation message you received, contact RWHAP Data Support at 1-888-640-9356 or via email at <u>RyanWhiteDataSupport@wrma.com</u>.

If you make any changes to your report after validating, you must validate again before you are able to submit.

Figure 38. RSR Provider Report: Screenshot of the Validation Results Page

	C C				
					W
/alid	ation Resul	ts			
before desk if	you submit your data you have questions	ur report before you can submit your data. Please fix all warnings as appropriate. a. To enter warning comments for a specific check, select the Add Comment link I about any of the validation errors, warnings, or alerts. des the number of clients, please click on the arrow to the left of the message to	ocated in the Action	column of the validation resu	-
	rovider Report				
Row No.	Check No. 🔺	Message	Level	Comment Count	Action
1	21	A response is required in Q#2, clinical quality management status.	Error		
		The Far Far Away Clinic South Service Delivery Site is missing a website URL	Alert		
2	237	····· , -···· , -···· , -···· , -···· , -···· , -···· , -···· , -···· , -···· , -···· , -···· , -··· , -···· , -·· , -··· , -· , -·· , -·· , -·· , -· , -·· , -· ,			
2	237	· · · · · · · · · · · · · · · · · · ·			
_	237 Level Data				
Client-					
Client-	Level Data v Detailed CLD Valid		Level	Comment Count	Action
Client-	Level Data v Detailed CLD Valid	ation Report	Level Warning	Comment Count	Action Add Comment

Submitting the Provider Report

When you are satisfied that your Provider Report is complete and you have taken care of any validation issues, then you are ready to submit your report. To do so, select "Submit" in the Navigation panel on the left side of the screen under the "Provider Report Actions" header.

On the page that appears (Figure 39), enter a comment in the text box with any meaningful feedback you have about the submission process. These comments are reviewed each submission period for any potential issues or enhancements that could be made to the web system.

Next, check the box under the comment box indicating that you certify the data in the report are accurate and complete. Lastly, select the "Submit Report" button.

Your RSR Provider Report will proceed to either "Review" or "Submitted" status. If your report advances to "Submitted" status, you are done. If your report advances to "Review" status, one or more recipients must review and accept the report before it advances to "Submitted" status.

If you have questions about the status of your RSR, contact RWHAP Data Support at 1-888-640-9356 or via email at RyanWhiteDataSupport@wrma.com.

Figure 39. RSR Pr	ovider Report: Scree	enshot of the Sub	mit Report Page
-------------------	----------------------	-------------------	-----------------

•••		
$\leftarrow \rightarrow \mathbb{C}$	\$	•
A field with an asterisk * before it is a required field.		
Please enter comments regarding your submission.		
* Comments		
□□ 28 9 - 12 - 2 13 13 13 - 11 1 1 1 1 1 1 1 1 1 1 1 1 1		
B I U 12px ▼ A ▼ ③ ▼ I C 🍄 🗵		
Design 🔍 Preview		
Characters remaining: 3000		
I certify that the data in this report is accurate and complete. I understand that reporting accurate and complete data is a condition of this grant award and is subject to feder	ral audit	t.
Submit Report		
		_

Accepting the Provider Report

When a Provider Report is in "Review" status, then one or more recipients that fund the associated provider must accept the report before it will move into "Submitted" status. It is the recipient's responsibility to review their providers' reports and data for accuracy and completeness. Each Provider Report must be accepted through all grants that are listed in the report. This includes instances where a recipient funds a provider or themselves with multiple of their own grants (e.g., a provider that is also a RWHAP Part C and D recipient must accept their own Provider Report through both their RWHAP Part C and RWHAP Part D grant).

To accept your providers' reports, begin by navigating to the RSR Provider Report Inbox (see <u>Accessing the RSR Provider Report</u> for more detailed instructions). Open the Provider Report by selecting the envelope icon in the "Action" column. Review the agency's report completely, including the following:

- All Provider Report sections (e.g., General Information, Program Information, etc.)
- Upload Completeness Report
- Validation results

Once you have finished reviewing the provider's report, use the links in the Navigation panel on the left side of the screen under the "Provider Report Actions" header (<u>Figure 40</u>) to either accept the report (by selecting "Submit/Accept") or return it to the provider for necessary corrections (by selecting "Return for Changes").

If you return the report to the provider for changes, be sure to include in the comment text box any revisions you would like the provider to make to their report.

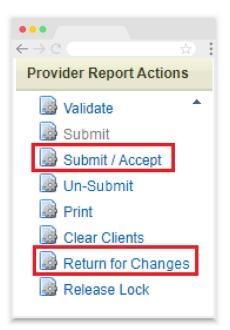
Your RSR Recipient Report will not advance to "Submitted" status until you have accepted all of your providers' reports. If you are unsure which recipients and/or grants need to accept your providers' reports, you can view the "Action History" of the Provider Report to see the recipients and grants that have accepted the report and how many recipients still must accept it. But if you are still unsure, please reach out to RWHAP Data Support for assistance.

Recipients that fund a single provider with more than one grant, such as RWHAP Parts C and D grants or RWHAP Part A and EHE awards, must accept the Provider Report through both grants before it will advance to "Submitted" status.

Ç

If you need help reviewing your providers' reports or are unsure which reports you need to accept, contact RWHAP Data Support at 1-888-640-9356 or via email at <u>RyanWhiteDataSupport@</u> wrma.com.

Figure 40. RSR Provider Report: Screenshot of the Navigation Panel Provider Report Actions



Frequently Asked Questions About the RSR Provider Report

Do providers that receive funding from multiple RWHAP parts complete multiple Provider Reports?

No, each agency will submit only one Provider Report including data for all RWHAP, RWHAP-related, and EHE initiative funding sources.

Are providers that the recipient does not have a formal contract with required to submit data?

For the purpose of the RSR, "contracts" include formal contracts, memoranda of understanding, or other agreements. Data must be reported for all providers that delivered funded services.

Do providers need to submit a Provider Report and client-level data if they do not serve any clients, submit only vouchers, only serve clients on a fee-for-service basis, or receive a small amount of funding from my grant?

Each provider listed on your contract list will be required to complete an RSR Provider Report unless all of its recipients have marked it as exempt. Data are still required of all providers that delivered funded services. Please refer to <u>Provider Exemptions</u> to review how to report for an exempted provider or if an exemption is appropriate.

Do second-level providers have to submit Provider Reports?

Yes, both subrecipients and second-level providers need to complete Provider Reports and provide client-level data (if they delivered direct-client services).

I have a lot of providers and have set an early submission deadline so I have time to review their submissions. But one of my providers is multiply funded, and the other recipient told my provider that it does not need to submit its data until HRSA HAB's recommended submission deadline. I really need my provider to submit its data early. What do I do?

Contact your provider's other recipient(s), preferably before the report submission period begins, to coordinate your deadlines. Taking the time upfront to agree on the submission deadlines that all the provider's recipients will enforce will help ensure a smooth submission process. If your provider is also a recipient, be sure to negotiate an early submission deadline that is agreeable to both of you. Project officers can be helpful in these decisions and can suggest due dates for reports.

How do I update my General Information section of the Provider Report? Whenever I make a change and synchronize, my changes are deleted from the report.

Providers that use the Service Provider login portal (i.e., providers who are not also a direct grant recipient) should update these details in their Organization Profile, accessible through the Organization Home page (see <u>General Information</u> for further instructions). For recipients completing their own report or the report of one of their providers that need to make changes to the Organization Details, Organization Contacts, or Provider Profile Information, please contact RWHAP Data Support for further assistance at 1-888-640-9356 or via email at RyanWhiteDataSupport@wrma.com.

When completing the opioid use treatment questions in the Provider Report, should we count providers covered under a subcontract? Yes, include subcontract providers.

If our agency has a separate non-RWHAP-funded program that provides MAT for opioid use, do we need to report on these clients?

No, only report all eligible clients who were treated with MAT during the reporting period in the unit or subunit of the organization funded to provide RWHAP services.

For the opioid use treatment questions about how many clients were treated with MAT during the reporting period, should we include the eligible patients who received or were prescribed MAT at an outside organization?

No, only report eligible clients who were treated with MAT during the reporting period in the unit or subunit of the organization funded to provide RWHAP services.

How do I report a service that I delivered that does not appear in my Provider Report? If you receive RWHAP, RWHAP-related, or EHE initiative funding from a recipient to deliver a service that is not populated in your Provider Report, contact your recipient to add the service to their Recipient Report. If a service that was funded using your own RWHAP-related funding is missing, click the corresponding checkbox in the Additional Services table in the Service Information section of your Provider Report to add the service. If you did not receive RWHAP, RWHAP-related, or EHE initiative funding to deliver the service, do not mark it in your Provider Report.

My agency is receiving a validation message in our validation results saying that services were delivered but not uploaded. We selected the service category in the Additional Services table of the Service Information since we deliver the service, just not with any RWHAP funding source. How do we remove this validation? The Additional Services table in the Service Information is only for services that the provider uses their own RWHAP-related funding (including program income and pharmaceutical rebates) to provide. Services not provided with any RWHAP, RWHAP-related, or EHE initiative funding should not be selected in this table. Remove the selection that was made in the Additional Services table and revalidate your report to resolve the validation message.

In the Clients by ZIP Code section, do we report the ZIP code of the client's home address or where the client receives services?

Report the ZIP code of the client's home address. If the ZIP code of a client's home address is not known or the client is experiencing homelessness, then report the ZIP code of the location where the client receives services as a proxy.

Do I submit the ZIP codes of all clients seen by my agency or just RWHAP clients?

The clients reported in the Clients by ZIP Code section are the same clients who should be reported in the provider's client-level data file. In other words, eligible clients who received at least one service during the reporting period that the provider was funded to provide with RWHAP, RWHAP-related, or EHE initiative funding, regardless of payor.

How do I report the ZIP code of a client who has moved during the reporting period? If a client has changed ZIP codes during the reporting period, report the most recent known ZIP code for that client.

How do I report the ZIP code of homeless clients?

When a ZIP code location is unavailable for a homeless client or the location offered is questionable, providers should use the service location ZIP code as a proxy.

How do I report a client in the Clients by ZIP Code section if their ZIP code is unknown?

Providers should use the service location ZIP code as a proxy. For the small number of clients for whom residence is not known and for whom a proxy is not available, report the client's ZIP code as "99999" to indicate that the residence is unknown.

Can I upload more than one ZIP code file?

No. Providers may upload one .csv file that includes their ZIP codes using the provided template. The system only accepts one file at a time; when a second file is uploaded, the first file's data will be erased and overwritten.

How do I determine whether a client should be reported in the 2023 RSR client-level data?

Providers should report client-level data for all eligible clients who received a service for which the provider received RWHAP, RWHAP-related (including program income and pharmaceutical rebates), or EHE initiative (including EHE initiative carryover) funding to provide, regardless of payor. See <u>Eligible Services Reporting</u> for further information.

How do I remove a client-level data file from my Provider Report?

Providers can delete a previously uploaded client-level data XML file by using the "Clear Clients" feature. See <u>Removing an XML File</u> for further instructions.

Why has my Provider Report not moved into "Submitted" status even though the report has been accepted?

A Provider Report will only be moved to "Submitted" status if all funding recipients have accepted the report. If you fund the provider with more than one of your own grants, you must accept the report through all of them. See <u>Accepting the Provider</u> <u>Report</u> for further assistance.

RSR Client-level Data

Client-level data must be submitted for all providers who were funded with RWHAP, RWHAP-related, or EHE initiative funding to provide core medical or support services directly to clients during the reporting period. Unless exempted from reporting, all provider agencies must complete their own reports to confirm that their data accurately reflect their program and the quality of care their agency provides.

Providers must upload their client-level data in a properly formatted XML file directly to their Provider Report. They may also test their data files before the Provider Report system formally opens by using the Check Your XML feature (see <u>Checking the Client-level Data XML File</u> below).

This section of the manual contains additional information for reviewing your data file, the tools available in the system to check your data, and a detailed explanation of each of the possible data elements that could be included in a client's record.

Checking the Client-level Data XML File

The Check Your XML feature — available to users before the RSR Recipient Report opens — allows providers to confirm that their XML file complies with the latest RSR client-level data schema. It also allows agencies to validate their data and helps identify specific data issues prior to final submission. To access the Check Your XML feature, from the RSR Provider Report Inbox (see <u>Accessing the RSR Provider Report</u> for detailed instructions on getting to this point), select "Check Your XML" in the Navigation panel on the left side of the screen under the "Inbox" header. For further instructions on utilizing the Check Your XML tool, see the <u>RSR Check Your XML Feature</u> webinar available on the TargetHIV website.

Your data must be uploaded to the RSR Provider Report. Data uploaded into the Check Your XML are not submitted to HRSA HAB.

The RSR system contains an additional tool to help agencies check their data prior to submission. The Upload Completeness Report (UCR) is a web system-generated report available in both the Check Your XML feature and the RSR Provider Report. The UCR contains a breakdown of the data elements included in the client-level data file with aggregate counts of clients for each response option.

The UCR allows you to review your data completeness and data quality and to identify both missing and incorrect data. You can generate the UCR in both the Check Your XML feature and within the RSR Provider Report after uploading your data and selecting "Upload Completeness Report" in the Navigation panel on the left side

of the screen. For additional assistance utilizing the UCR, please see <u>RSR in Focus:</u> <u>How to Use the RSR Upload Completeness Report</u> and the <u>RSR Upload Completeness</u> <u>Report Training Module</u>, both available on the TargetHIV website.

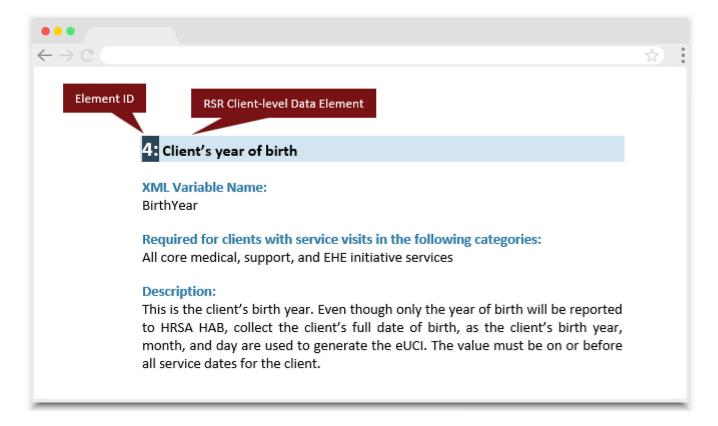
Client-level Data Elements

The client-level data file should contain one record for each eligible client who received at least one service during the reporting period that the provider received RWHAP, RWHAP-related, or EHE initiative funding to provide, regardless of payor. The data elements reported per client are determined by the specific services they received. To see what data elements are required for each service category, please see <u>Appendix A</u>.

Up to 56 data elements may be reported for each client; they include the following:

- Encrypted Unique Client Identifier (eUCI)
- Demographic information
- Core medical and support services received
- Clinical information (required if the client received Outpatient/Ambulatory Health Services)

Figure 41. Screenshot of Client-Level Data Element and Element ID



Each data element description (Figure 41) includes the following:

Element ID: Each data element has been assigned a value for convenient referencing between this document and the <u>RSR Data Dictionary and XML Schema Implementation</u> <u>Guide</u> available on the TargetHIV website.

RSR Client-level Data Element: A brief description of the client-level data element being collected.

XML Variable Name: The data elements have been assigned a variable name in the RSR Data Dictionary as the way to label data in the client-level data XML file. The variable name is provided for convenient referencing between this document and the RSR Data Dictionary.

Required for clients with service visits in the following categories: The data elements that must be reported for your clients are based on the types of services they receive that your agency is funded to provide. Report the data element for all eligible clients who receive the service, regardless of payor.

Description: A detailed discussion, if required, of the variable and responses that may be reported for the variable. This section defines the responses allowed for the data element.

Frequently asked questions about this data element: Where applicable, answers are provided to the most frequently asked questions by recipients and providers about the data element.

The table below lists all the possible data elements with links to their descriptions in this section of the manual:

Element Id	Data Element Name
SV2	RSR system's unique provider ID
SV3	RSR system's unique provider registration code
SV4	Client's encrypted Unique Client Identifier
2	Client's vital status at the end of the reporting period
4	Client's year of birth
5	Client's self-reported ethnicity
68	Client report Hispanic subgroup
6	Client's self-reported race
69	Client report Asian subgroup
70	Client report Native Hawaiian/Pacific Islander (NHPI) subgroup
7	Client's current self-reported gender
71	Client sex at birth
9	Client's percent of the federal poverty level

Table 1: RSR Client-level Data Elements

Element Id	Data Element Name
10	<u>Client's housing status</u>
11	Client's housing status collection date
12	Client's HIV/AIDS status
14	Client's risk factor for HIV
15	<u>Client's health coverage</u>
72	HIV diagnosis year
76	New client
77	Received service previous year
16, 18-19, 21-27, 28-44, 75, 78	Service visits delivered
17, 20	Core medical services delivered
47	Date of client's first HIV outpatient/ambulatory health service visit
48	Dates of the client's outpatient/ambulatory health service visits
49	<u>Client's CD4 test</u>
50	<u>Client's viral load test</u>
52	Client prescribed ART
55	Client was screened for syphilis during this reporting period
64	<u>Client was pregnant</u>
73	Positive HIV test date
74	Outpatient/ambulatory health service link date

System Identifiers

SV2: RSR system's unique provider ID

XML Variable Name:

ProviderID

Description:

The unique provider organization identifier assigned through the RSR web system.

SV3: RSR system's unique provider registration code

XML Variable Name:

RegistrationCode

Description:

The unique provider registration code assigned through the RSR web system.

SV4: Client's encrypted Unique Client Identifier

XML Variable Name: ClientUci

Required for clients with service visits in the following categories: All core medical and support services

Description:

To protect client information, an encrypted Unique Client Identifier (eUCI) is used for reporting RSR client-level data. Using eUCIs allows HRSA HAB to deduplicate the clients and obtain a more accurate count of the clients' services.

Note: Your data system contains personal health information that includes, but is not limited to, client names, addresses, DOB, SSN, dates of service, and URNs generated for your organization's client-level data XML file. To ensure client confidentiality, you must be compliant with all relevant federal regulations. Protect this information the same way you protect all client data. Do not disclose sensitive information in your reporting comments. Refer to <u>Health Information Privacy</u> on the HHS website for additional information about client confidentiality and privacy.

To learn more about the eUCI, including rules on how to construct the UCI before encryption, view the <u>Encrypted Unique</u> <u>Client Identifier (eUCI): Application and User Guide</u> on the TargetHIV website.

Guidelines for Collecting and Recording Client Names

Agencies should develop business rules/operating procedures outlining the method by which client names are collected and recorded. For example:

- Enter the client's entire name as it normally appears on documentation such as a driver's license, birth certificate, passport, or Social Security card.
- Follow the naming patterns, practices, and customs of the local community or region (e.g., for Hispanic clients living in Puerto Rico, record both surnames in the appropriate order).
- Avoid using nicknames (e.g., do not use Becca if the client's first name is Rebecca).
- Avoid using initials.

Instruct providers and staff on how to enter their client's names. This is especially true when clients receive services from multiple providers in a network. To avoid

false duplicates, client names must be entered in the same way at each provider location so the client has the same eUCI.

Frequently Asked Questions About This Data Element



What if I am missing data elements that compose the eUCI?

If you are missing data elements required for the eUCI, do everything possible to obtain those data elements. They are required for each client. This effort will improve not only the quality of data linking but also patient care and case management.

Demographic Data

You can report up to 18 demographic data elements for each client. Determine which demographic data elements are required for a particular client by reviewing <u>Appendix A</u>.

2: Client's vital status at the end of the reporting period

XML Variable Name: VitalStatusID

Required for clients with service visits in the following categories:

- Outpatient/Ambulatory Health Services
- Medical Case Management
- Non-Medical Case Management
- EHE Initiative Services

Description:

This is the client's vital status at the end of the reporting period. Response categories for this data element are:

- Alive
- Deceased
- Unknown

Frequently Asked Questions About This Data Element



How do I report a client who is no longer receiving services? If a client is no longer receiving services (i.e., the client is no longer active due to referral, relocation, or any other reason), report the client's last known status.



Our agency stopped receiving RWHAP funding during the reporting period. How do I report vital status for our clients? HRSA HAB recommends that providers report the vital status associated with the client at the time funding ended.

4: Client's year of birth

XML Variable Name: BirthYear

Required for clients with service visits in the following categories: All core medical, support, and EHE initiative services

Description:

This is the client's birth year. Even though only the year of birth will be reported to HRSA HAB, collect the client's full date of birth, as the client's birth year, month, and day are used to generate the eUCI. The value must be on or before all service dates for the client.

Guidelines for Reporting Client Race and Ethnicity

Office of Management and Budget (OMB) Revisions to the Standards for the Classification of Federal Data on Race and Ethnicity provides a minimum standard for maintaining, collecting, and presenting data on race and ethnicity for all federal reporting purposes. The standards were developed to provide a common language for uniformity and comparability in the collection and use of data on race and ethnicity by federal agencies.

The standards have five categories for data on race: American Indian or Alaska Native, Asian, Black or African American, Native Hawaiian or Other Pacific Islander, and White. There are two categories for data on ethnicity: Hispanic or Latino and Not Hispanic or Latino. In addition, identification of ethnic and racial subgroups is required for the categories of Hispanic/Latino, Asian, and Native Hawaiian/Pacific Islander. The racial category descriptions, defined in October 1997, are required for all federal reporting as mandated by the OMB.

HRSA HAB is required to use the OMB reporting standard for race and ethnicity. However, service providers should feel free to collect race and ethnicity data in greater detail. If the agency chooses to use a more detailed collection system, the data collected must be organized so that any new categories can be aggregated into the standard OMB breakdown.

> Providers are expected to make every effort to obtain and report race and ethnicity based on each client's self-report. Self-identification is the preferred means of obtaining this information. Providers should not establish criteria or qualifications to use to determine a particular person's racial or ethnic classification, nor should they specify how someone should classify themself.

5: Client's self-reported ethnicity

XML Variable Name: EthnicityID

Required for clients with service visits in the following categories: All core medical, support, and EHE initiative services

Description:

The client's ethnicity based on their self-report. Response categories for this data element are:

- Hispanic/ Latino/a—A person of Cuban, Mexican, Puerto Rican, South or Central American, or other Spanish culture or origin, regardless of race. The term "Spanish origin" can be synonymous with "Hispanic or Latino." If a client identifies as Hispanic/Latino/a or Spanish origin, choose all Hispanic subgroups that apply in ID 68.
- *Non-Hispanic/Latino/a*—A person who does not identify their ethnicity as "Hispanic or Latino."

68: Client report Hispanic subgroup

XML Variable Name: HispanicSubgroupID

Required for clients if EthnicityID is Hispanic/Latino(a) with service visits in the following categories:

All core medical, support, and EHE initiative services

Description:

If the response to ID 5, client's self-reported ethnicity, is "Hispanic/Latino/a," indicate the client's Hispanic subgroup (choose all that apply).

Response categories for this data element are:

- Mexican, Mexican American, Chicano/a
- Puerto Rican
- Cuban
- Another Hispanic, Latino/a or Spanish origin

6: Client's self-reported race

XML Variable Name: RaceID

Required for all clients with service visits in the following categories: All core medical, support, and EHE initiative services

Description:

This is the client's race based on their self-report. Multiracial clients should select all categories that apply. Response categories for this data element are:

- American Indian or Alaska Native—A person having origins in any of the original peoples of North and South America (including Central America), and who maintains tribal affiliation or community attachment.
- Asian—A person having origins in any of the original peoples of the Far East, Southeast Asia, or the Indian subcontinent including, for example, Cambodia, China, India, Japan, Korea, Malaysia, Pakistan, the Philippine Islands, Thailand, and Vietnam. If a client identifies as Asian, choose all Asian subgroups that apply in ID 69.
- *Black or African American*—A person having origins in any of the black racial groups of Africa.
- Native Hawaiian or Pacific Islander—A person having origins in any of the original peoples of Hawaii, Guam, Samoa, or other Pacific Islands. If a client identifies as Native Hawaiian/Pacific Islander, choose all Native Hawaiian/ Pacific Islander subgroups that apply in ID 70.
- White—A person having origins in any of the original peoples of Europe, the Middle East, or North Africa.

69: Client report Asian subgroup

XML Variable Name: AsianSubgroupID

Required for clients if RaceID is Asian with service visits in the following categories: All core medical, support, and EHE initiative services

Description:

If the response to ID 6, client's self-reported race, is "Asian," indicate the client's Asian subgroup (choose all that apply).

Response categories for this data element are:

- Asian Indian
- Chinese
- Filipino

- Japanese
- Korean
- Vietnamese
- Other Asian

70: Client report Native Hawaiian/Pacific Islander (NHPI) subgroup

XML Variable Name: NHPISubgroupID

Required for clients if RaceID is Native Hawaiian/Pacific Islander with service visits in the following categories:

All core medical, support, and EHE initiative services

Description:

If the response to ID 6, client's self-reported race, is "Native Hawaiian or Other Pacific Islander," indicate the client's Native Hawaiian/Pacific Islander subgroup (choose all that apply). Response categories for this data element are:

- Native Hawaiian
- Guamanian or Chamorro
- Samoan
- Other Pacific Islander

7: Client's current self-reported gender

XML Variable Name: GenderID

Required for clients with service visits in the following categories: All core medical, support, and EHE initiative services

Description:

Indicate the client's gender (the socially and psychologically constructed, understood, and interpreted set of characteristics that describe the current sexual identity of an individual) based on their self-report. This is a variable that is used for the eUCI and therefore cannot be missing. Response categories for this data element are:

- *Male*—An individual with strong and persistent identification with the male gender.
- *Female*—An individual with strong and persistent identification with the female gender.
- Transgender Male to Female—An individual whose sex assigned at birth was
 male but identifies their gender as female, regardless of the status of social
 gender transition or surgical and hormonal sex reassignment processes.

- Transgender Female to Male—An individual whose sex assigned at birth was female but identifies their gender as male, regardless of the status of social gender transition or surgical and hormonal sex reassignment processes.
- Transgender Other—An individual who does not identify with the other transgender options and/or does not identify with the binary positions of male/female. These individuals may or may not engage in social gender transition or surgical and hormonal sex reassignment processes (e.g., gender nonconforming, genderqueer, nonbinary, gender fluid, bigender, two-spirited).
- Unknown—Indicates the client's gender category is unknown, was not reported, or does not fit within one of the available options.

71: Client sex at birth

XML Variable Name: SexAtBirthID

Required for clients with service visits in the following categories: All core medical, support, and EHE initiative services

Description:

The biological sex assigned to the client at birth. Response categories for this data element are:

- Male
- Female

9: Client's percent of the federal poverty level

XML Variable Name: PovertyLevelPercent

Required for clients with service visits in the following categories:

- Outpatient/Ambulatory Health Services
- Medical Case Management
- Non-Medical Case Management
- EHE Initiative Services

Description:

This is the client's income in terms of the percent of the federal poverty level at the end of the reporting period. Enter up to four digits in the data entry field. No decimals are allowed.

If your organization collects this information early in the reporting period, it is not necessary to collect it again at the end of the reporting period (although you should document changes). Report the latest information on file for each client.

There are two slightly different versions of the federal poverty measure—the poverty thresholds (updated annually by the U.S. Bureau of the Census) and the poverty guidelines (updated annually by HHS). For more information on poverty measures and to see the most recent HHS Poverty Guidelines, please see the <u>HHS Poverty</u> <u>Guidelines for 2023</u> on the HHS website.

If your agency already uses the U.S. Bureau of the Census poverty thresholds to calculate this data element, continue to do so. Otherwise, HRSA HAB recommends (and prefers) that you use the HHS poverty guidelines to collect and report these data.

10: Client's housing status

XML Variable Name: HousingStatusID

Required for clients with service visits in the following categories:

- Outpatient/Ambulatory Health Services
- Medical Case Management
- Non-Medical Case Management
- Housing Services
- EHE Initiative Services

Description:

This data element is the client's housing status at the end of the reporting period. There are three response categories for this data element:

- Stable Permanent Housing
- Temporary Housing
- Unstable Housing

Stable Permanent Housing includes the following:

- Renting and living in an unsubsidized room, house, or apartment
- Owning and living in an unsubsidized house or apartment
- Unsubsidized permanent placement with families or other self-sufficient arrangements
- HOPWA-funded housing assistance, including Tenant-Based Rental Assistance or Facility-Based Housing Assistance, but not including the Short-Term Rent, Mortgage and Utility Assistance Program
- Subsidized, non-HOPWA, house or apartment, including Section 8, the HOME Investment Partnerships Program, and public housing

- Permanent housing for formerly homeless persons, including Shelter Plus Care, the Supportive Housing Program, and the Moderate Rehabilitation Program for Single Room Occupancy (SRO) Dwellings
- Institutional setting with greater support and continued residence expected (psychiatric hospital or other psychiatric facility, foster care home or foster care group home, or other residence or long-term care facility)

Temporary Housing includes the following:

- Transitional housing for people experiencing homelessness
- Temporary arrangement to stay or live with family or friends
- Other temporary arrangement such as a RWHAP-housing subsidy
- Temporary placement in an institution (e.g., hospital, psychiatric hospital or other psychiatric facility, substance use disorder treatment facility, or detoxification center)
- Hotel or motel paid for without emergency shelter voucher

Unstable Housing includes the following:

- Emergency shelter or a public or private place not designed for, or ordinarily used as, a regular sleeping accommodation for humans, including a vehicle, an abandoned building, a bus/train/subway station/airport, or anywhere outside
- Jail, prison, or a juvenile detention facility
- Hotel or motel paid for with emergency shelter voucher

These definitions are based on:

- HOPWA Program, Annual Progress Report, Measuring Performance Outcomes, form HUD-40110-C
- McKinney-Vento Act, Title 42 US Code, Sec. 11302, General definition of homeless person

11: Client's housing status collection date

XML Variable Name:

HousingStatusCollectedDate

Required for clients with service visits in the following categories:

- Outpatient/Ambulatory Health Services
- Medical Case Management
- Non-Medical Case Management
- Housing Services
- EHE Initiative Services

Description:

This data element is the most recent date the client's housing status was collected. The date must be within the reporting period and in the format:

• MM/DD/YYYY

12: Client's HIV/AIDS status

XML Variable Name: HIVAidsStatusID

Required for clients with service visits in the following categories:

- Outpatient/Ambulatory Health Services
- Medical Case Management
- Non-Medical Case Management
- EHE Initiative Services

Description:

This data element is the client's HIV status at the end of the reporting period. For HIV-affected clients with an unknown HIV status, leave this value blank. The response categories for this element are:

• *HIV-negative (affected)*—Client has tested negative for HIV or is an affected partner or family member of a person who is HIV positive and has received at least one support service during the reporting period.

HIV-affected clients are clients who are HIV negative or have an unknown HIV status. An affected client must be linked to a client/ person with HIV.

- HIV-positive, not AIDS—Client has diagnosed HIV but not diagnosed AIDS.
- *HIV-positive, AIDS status unknown*—Client has diagnosed HIV. It is not known whether the client has diagnosed AIDS.
- *CDC-defined AIDS*—Client has HIV and meets the CDC AIDS case definition for an adult or child. NOTE: Once a client has AIDS, they are always counted in the CDC-defined AIDS category regardless of changes in CD4 counts.
- *HIV-indeterminate (infants <2 years only)*—A child under the age of 2 years whose HIV status is not yet determined but was born to a woman with HIV.



Once an HIV-indeterminate (infants <2 years only) client is confirmed HIV-negative, they must be reclassified as an HIVaffected client.

Frequently Asked Questions About This Data Element



What is the operational definition of AIDS?

HRSA HAB uses the current CDC surveillance case definition for Acquired Immunodeficiency Syndrome for national reporting. For additional information, see:

• Revised <u>Surveillance Case Definition for HIV Infection</u> — United States, 2014

14: Client's risk factor for HIV

XML Variable Name: HIVRiskFactorID

Required for clients with service visits in the following categories:

- Outpatient/Ambulatory Health Services
- Medical Case Management
- Non-Medical Case Management
- EHE Initiative Services

Description:

This data element is the client's initial risk factor for HIV transmission. Report all response categories that apply. It is primarily based on self-report. For HIV-affected clients for whom HIV status is not known, leave this value blank.

- Male-to-male sexual contact cases include men who report sexual contact with other men (i.e., same-sex contact) and men who report sexual contact with both men and women (i.e., bisexual contact).
- Injection drug use cases include clients who report receiving an injection, either self-administered or by another person, of a drug that was not

prescribed by a physician for this person. The drug itself is not the source of the HIV infection but rather the sharing of syringes or other injection equipment (e.g., cookers and cottons), which can result in transmission of bloodborne pathogens such as HIV.

- Hemophilia/coagulation disorder cases include clients with delayed clotting of the blood.
- Heterosexual contact cases include clients who report specific heterosexual contact with an individual known to have, or to be at high risk for, HIV infection (e.g., an injection drug user or a man who has sex with men).
- **Receipt of transfusion of blood**, blood components, or tissue cases include transfusion-transmitted HIV through receipt of infected blood or tissue products given for medical care.
- Perinatal transmission cases include transmission from mother to child during
 pregnancy or childbirth. This category is exclusively for clients with perinatally
 acquired HIV. This category includes clients born after 1980 who are known to
 have HIV and whose infection is attributed to vertical transmission, as well as
 infants with indeterminate serostatus.
- Risk factor not reported or not identified above. This category also refers to HIV-affected clients.

Frequently Asked Questions About This Data Element



How do we report risk factors not listed above?

Risk factors that are not expressly stated above — occupational exposure, prison tattoos, etc. — should be reported under risk factor not reported or not identified above.



Providers are expected to make every effort to obtain and report HIV risk factor(s) based on each client's self-report. Selfidentification is the preferred means of obtaining this information.

15: Client's health coverage

XML Variable Name: MedicalInsuranceID

Required for clients with service visits in the following categories:

- All core medical services
- Non-Medical Case Management
- EHE Initiative Services

Description:

Report all sources of health care coverage the client had for any part of the reporting period (select one or more).

- **Private**—Employer
- Private—Individual
- Medicare is a health insurance program for people ages 65 years and older, some people with disabilities ages 64 years and younger, and people with end-stage renal disease (permanent kidney failure treated with dialysis or a transplant)
- Medicaid, CHIP, or other public plan
- Veterans Health Administration (VA), military health care (TRICARE), and other military health care
- Indian Health Service
- Other plan means client has an insurance type other than those listed above. An example would be a company that chooses to "self-insure" and pay the medical expenses of its employees directly as they are incurred rather than purchasing health insurance for its employees to use.
- No insurance/uninsured means the client did not have health insurance at some time during the reporting period.

Frequently Asked Questions About This Data Element



How should a provider report clients who have private insurance but use RWHAP funds to pay their copay, deductible, and/or premium?

If the client was covered through private insurance for the entire year, select the corresponding response option.



How should a provider report a client who has insurance for part of the reporting period but has no insurance at a different point in the same reporting period?

If the client has insurance for part of the reporting period, select the corresponding response option and select "No Insurance." Select all responses that apply.

72: HIV diagnosis year

XML Variable Name: HIVDiagnosisYearID

Required for new clients if HIVAidsStatusID is not HIV-negative or HIV-indeterminate (infants <2 years only) with service visits in the following categories:

- Outpatient/Ambulatory Health Services
- Medical Case Management
- Non-Medical Case Management
- EHE Initiative Services

Description:

If the response to ID 12 is not "HIV-negative" or "HIV-indeterminate (infants <2 years only)," indicate the client's year of HIV diagnosis, if known. The client's year of HIV diagnosis must be less than or equal to the reporting period year and in the following format:

YYYY

76: New client

XML Variable Name: NewClient

Required for clients of EHE initiative funded providers with service visits in the following categories:

- Core Medical Services
- Support Services
- EHE Initiative Services

Description:

This data element is only required for providers that receive EHE initiative funding to provide services. A client is considered new when they are new to care at the provider of HIV services. Indicate whether the client is new to the service provider. The allowed values are:

- Yes
- No



If you need help determining if your agency is EHE funded, contact RWHAP Data Support for assistance at 1-888-640-9356 or via email at <u>RyanWhiteDataSupport@wrma.com</u>.

Frequently Asked Questions About This Data Element



How do we determine a new client?

A new client is a client who is new to care at the provider of HIV services (i.e., the client has never received care at the HIV service provider). For example, if a client has received care in the department of cardiology at a university hospital and then receives care a year later at the HIV clinic in the same hospital, they would be considered a new client because they are new to receiving care from the HIV services provider.

77: Received service previous year

XML Variable Name: ReceivedServicePreviousYear

Required for clients of EHE initiative funded providers if NewClient is No with service visits in the following categories:

- Outpatient/Ambulatory Health Services
- Medical Case Management
- Non-Medical Case Management
- EHE Initiative Services

Description:

This data element is only required for providers that receive EHE initiative funding to provide services and when the client is not new to the service provider. Indicate whether the client received at least one service in the previous year. The allowed values are:

- Yes
- No

Services Data

16, 18-19, 21-27, 28-44, 75, 78: Service visits delivered

XML Variable Name:

ClientReportServiceVisits

- ServiceVisit
- ServiceID (see Tables 2, 3, and 4)
- Visits (number of visits [1–365] the client received in the service category indicated)

Required for clients with service visits in the following categories:

- Recipients of at least one core medical service, per client, as listed in Table 2
- Recipients of at least one support service, per client, as listed in <u>Table 3</u>

Description:

Report the number of core medical and support service visits the client received during the reporting period. Only report services with visits (including telehealth/telemedicine). For each day, only one visit per service category may be reported for the RSR — even if the client receives more than one service in a particular category during the day.

Example 1: During her visit with the dentist on June 19, Sue receives five services: a dental exam, a cleaning, a filling, X-rays, and a fluoride treatment. In this situation, even though Sue received five services, the provider will only report one Oral Health Care service visit for that day.

Example 2: On December 7, Tim has a medical visit with his physician, meets with his medical case manager, and participates in an individual counseling session with his psychologist in the morning. Later that day, he also participates in a group counseling session. Even though Tim received four services, the provider will report only three service visits for that day: one Mental Health service visit, one Medical Case Management service visit, and one Outpatient/Ambulatory Health Service visit.

Core medical services (Element IDs 16, 18–19, 21–27) should be reported only for HIV-positive and HIV-indeterminate (infants <2 years) clients. HIV-negative clients who receive HC&T services should only be reported in the HC&T section of the Provider Report.

The definitions for the RWHAP core medical and support service categories are in $\underline{PCN 16-02}$ on the HRSA HAB website.

Table 2. RWHAP Core Medical Services IDs

Element ID	Service Category	ServiceID
16	Outpatient/Ambulatory Health Services	ID 8
18	Oral Health Care	ID 10
19	Early Intervention Services	ID 11
21	Home Health Care	ID 13
22	Home and Community-Based Health Services	ID 14
23	Hospice	ID 15
24	Mental Health Services	ID 16
25	Medical Nutrition Therapy	ID 17
26	Medical Case Management, including Treatment Adherence Services	ID 18
27	Substance Abuse Outpatient Care	ID 19

Table 3. RWHAP Support Services IDs

ID 20 ID 21 ID 23 ID 24
ID 23
-
ID 24
ID 25
ID 26
ID 28
ID 29
ID 30
ID 32
ID 33
ID 34
ID 35
ID 36
ID 42

Table 4. EHE Initiative Services IDs

Element ID	Service Category	ServiceID
78	Ending the HIV Epidemic initiative Services	ID 46

Frequently Asked Questions About This Data Element



What is the definition of Ending the HIV Epidemic initiative Services? The Ending the HIV Epidemic initiative Services category includes those services that are funded through EHE initiative funding but do not meet the definition of a RWHAP service as outlined in <u>PCN</u> <u>#16-02</u>. EHE initiative funding dedicated to services that meet the definition of one of the RWHAP core medical or support service categories should be listed under that specific service category.

17, 20: Core medical services delivered

XML Variable Name:

ClientReportServiceDelivered

- ServiceDelivered
- ServiceID (see Table 4)
- DeliveredID (2—Yes)

Description:

Report whether clients received these core medical services during the reporting period. Only report services that were actually delivered. Do not report services that were not delivered. The definitions for the RWHAP core medical service categories are in <u>PCN #16-02</u> on the HRSA HAB website.

Table 5: RWAP Core Medical Services Definitions

Element ID	Service Category	ServiceID
17	AIDS Pharmaceutical Assistance (LPAP, CPAP)	ID 9
20	Health Insurance Premium and Cost-Sharing Assistance for Low-Income Individuals	ID 12

Clinical Information

The final group of data elements collected in the client-level data XML file are the clinical information data elements. All providers that received RWHAP, RWHAP-related, or EHE initiative funding to provide Outpatient/Ambulatory Health Services (OAHS) are required to report clinical information.

Clinical information is required for clients with HIV who received an Outpatient/Ambulatory Health Services visit. Clinical information is not required to be reported for HIV-indeterminate (infants <2 years only) clients.

Data provided in this section will help HRSA HAB assess to what extent the RWHAP is meeting patient care and treatment standards according to <u>HHS HIV Treatment</u> <u>Guidelines</u>.

47: Date of client's first HIV outpatient/ambulatory health service visit

XML Variable Name:

FirstAmbulatoryCareDate

Required for HIV-positive clients with service visits in the following categories: Outpatient/Ambulatory Health Services

Description:

Report the date of the client's first HIV OAHS visit with this provider. When responding to this ID, keep these points in mind:

- The visit must meet the RWHAP definition of an OAHS visit.
- You are not expected to resort to unreasonable measures to locate this information in your files. If you are unable to identify the first date of service, report the earliest date available in your records.
- This visit may have occurred before the start of the reporting period.
- This visit may or may not be a RWHAP-funded visit.
- The date of the first HIV OAHS visit does not change in subsequent reports.

Report the date of the client's first OAHS visit in the following format:

• MM/DD/YYYY

48: Dates of the client's outpatient/ambulatory health service visits

XML Variable Name:

ClientReportAmbulatory

- Service
- ServiceDate

Required for HIV-positive clients with service visits in the following categories: Outpatient/Ambulatory Health Services

Description:

Report all dates of the client's OAHS visits in this provider's HIV care setting with a clinical care provider during the reporting period, regardless of the payor. A clinical care provider is a physician, physician assistant, clinical nurse specialist, nurse practitioner, or other health care professional who is certified in their jurisdiction to prescribe antiretroviral therapy. The visits should meet the RWHAP definition of an OAHS visit. The number of OAHS visit dates reported for this ID should be equal to the number of visits reported in ID 16.

Report the client's OAHS visit dates in the following format:

• MM/DD/YYYY

49: Client's CD4 test

XML Variable Name: ClientReportCd4Test

- Count
- ServiceDate

Required for HIV-positive clients with service visits in the following categories: Outpatient/Ambulatory Health Services

Description:

Report the value and test date for all CD4 count tests administered to the client during the reporting period. The CD4 cell count measures the number of T-helper lymphocytes per cubic millimeter of blood. As CD4 cell count declines, the risk of developing opportunistic infections increases. The test date is the date the client's blood sample is taken, not the date the results are reported by the lab. Report the client's CD4 test(s) in the following format:

- Count: Integer
- ServiceDate: MM/DD/YYYY

50: Client's viral load test

XML Variable Name:

ClientReportViralLoadTest

- Count
- ServiceDate

Required for HIV-positive clients with service visits in the following categories: Outpatient/Ambulatory Health Services

Description:

Report the value and test date for all viral load tests administered to the client during the reporting period. Viral load is the quantity of HIV RNA in the blood and is a predictor of disease progression. Test results are expressed as the number of copies per milliliter of blood plasma. The test date is the date the client's blood sample is taken, not the date the results are reported by the lab. If a viral load count is undetectable, report the lower bound of the test limit. If the lower bound is not available, report zero. Report the client's viral load test(s) in the following format:

- Count: Integer
- ServiceDate: MM/DD/YYYY

52: Client prescribed ART

XML Variable Name: PrescribedArtID

Required for HIV-positive clients with service visits in the following categories: Outpatient/Ambulatory Health Services

Description:

ART is antiretroviral therapy, the daily use of a combination of HIV medicines to treat HIV. Report "Yes" if the client began or was continuing on ART during the reporting period. Report "No" if the client was not prescribed ART during the reporting period.

- Yes
- No

For additional information about ART, see <u>ART Clinical Information</u>.

55: Client was screened for syphilis during this reporting period

XML Variable Name: ScreenedSyphilisID

Required for HIV-positive clients with service visits in the following categories: Outpatient/Ambulatory Health Services

Description:

Syphilis is a sexually transmitted infection that can be diagnosed by examining material from a chancre (infectious sore) using a dark-field microscope or blood test. This element is not required for clients ages 17 years or younger who are not sexually active. Has the client been screened for syphilis during this reporting period?

- Yes
- No
- Not medically indicated

For additional information, see <u>HIV Clinical Guidelines</u>.

64: Client was pregnant

XML Variable Name: PregnantID

Required for HIV-positive clients with service visits in the following categories: Outpatient/Ambulatory Health Services

Description:

This data element is limited to clients whose SexAtBirthId is Female (including cisgender women, transgender people, and nonbinary people).

Was the client pregnant during the reporting period?

- No
- Yes
- Not applicable

73: Positive HIV test date

XML Variable Name: HIVPosTestDateID

Required for all clients with a new diagnosis of HIV in the reporting period with service visits in the following categories: Outpatient/Ambulatory Health Services

Description:

Date of the client's first documented positive HIV test during the reporting period. It can be a positive HIV test from another site as long as it is documented and not a client self-report. This may be the client's HIV confirmatory test date. Report the client's positive HIV test date in the format:

• MM/DD/YYYY

74: Outpatient/ambulatory health service link date

XML Variable Name: OAMCLinkDateID

Required for all clients with a new diagnosis of HIV in the reporting period with service visits in the following categories: Outpatient/Ambulatory Health Services

Description:

Date of client's first OAHS medical care visit after positive HIV test. The OAHS visit date must be a visit with a prescribing provider and cannot be a date before that reported in ID 73. The OAHS linkage must be within the reporting period, on the same day or later than the client's positive HIV test date, and reported in the format:

• MM/DD/YYYY



Frequently Asked Questions About the Client-Level Data

My RWHAP funding covers only salaries. Do I report client-level data?

Yes. HRSA HAB expects that staff whose salary is paid by RWHAP, RWHAP-related, or EHE initiative funding will see clients who meet their respective eligibility requirements. Providers should report all eligible clients who received services that the provider was funded for.

Do I need to report my client-level data by RWHAP part?

No. HRSA HAB does not require you to submit your client-level data by RWHAP part. Although providers should have an adequate mechanism for tracking clients and services by contract or funding source, the intention of the RSR client-level data is to capture all services for all clients served by a provider, regardless of RWHAP part.

May I upload more than one client-level data file?

Yes. If you choose to upload more than one client-level data file to "build" the client report, take the time to (1) make certain your data systems are generating client eUCIs consistently and (2) review the rules that the RSR system follows when it combines information from two or more client-level data files **before** you upload multiple client-level data XML files. To learn more about the RSR system merge rules, see the <u>RSR Merge Rules</u> on the TargetHIV website.

What client-level data do I need to report?

Collect the applicable client-level data elements for each client who received services during the reporting period. The data elements reported depend on the service(s) each client receives. To determine the client-level data elements that must be reported for each client, review the chart in <u>Appendix A</u>.

What if we collect our client information at the first visit in the reporting period rather than at the end?

HRSA HAB recommends recipients and subrecipients determine a standard policy and procedure for data variable collection and to report the latest information on file for each client.

What do we report if a client does not provide all of the data, and there is no option to report the element as unknown?

HRSA HAB encourages you to submit the most complete data possible. If you are unable to collect the data, drop the tag from your data file, and it will be considered a missing value. You may receive a validation message and will need to add comments as necessary. Please refer to <u>Validating the Provider Report</u> to review data validation reporting requirements.

My agency provides services to HIV-indeterminate infants. We do not perform CD4 or viral load tests on these clients. How do I report this?

Providers are not required to report clinical information (IDs 47–50, 52, 55, 64, and 73–74) for HIV-indeterminate infants (<2 years only).

My agency provides services to HIV-indeterminate infants. We reclassify them as HIV-negative once confirmed but we are receiving a validation message in our report for HIV-negative clients with OAHS service dates. How do we proceed? HIV-indeterminate infants should be reclassified as HIV-negative once it is confirmed. Respond to any warning validation messages that you receive regarding HIV-negative clients receiving services with a comment detailing that the associated clients were HIV-indeterminate infants.

What do I report if a client has a gap in eligibility? For example, a client is eligible from January to July and has service visits in January and December. Which visits do we count?

If the client moves in and out of eligibility, report services that were within the period of eligibility (Items 16–44, 75). If a client receives Outpatient/Ambulatory Health Services (OAHS) and the provider is funded to provide OAHS, report the services (ID 16) within the period of eligibility and all the clinical data elements (including OAHS visit dates ID 48) from the entire year.

RWHAP Services Report (RSR) Instruction Manual 2023

Appendix A. Required Client-level Data Elements for RWHAP Services⁴

Rationale Codes

- 1. Necessary for identifying new clients
- 1. 2009 Ryan White HIV/AIDS Program Legislation requirement
- 2. Necessary to assess RWHAP performance as required for HRSA HAB's programmatic measures
- 3. Necessary to track enrollment or vital status over the course of the reporting period
- 4. Informs the denominator of other items
- 5. Used to identify important population subgroups

⁴ For a list of data element IDs, please see <u>Table 1</u>. For a list of service category IDs, please see <u>Tables 2-5</u>.

Table 6. Required Client-Level Data Elements for RWHAP Services

Table 0. Required cheft Level Data Elements h	1								1 1									1			1		1						
• Report the data element Client-level Data Elements	Outpatient/Ambulatory Health Services	Medical Case Management	Oral Health Care	Early Intervention Services	Home Health Care	Home and Community-Based Health Services	Hospice Services	Mental Health Services	Medical Nutrition Therapy	Substance Abuse Outpatient Care	AIDS Pharmaceutical Assistance	Health Insurance Premium and Cost-Sharing Assistance	Non-Medical Case Management	Child Care Services	Emergency Financial Assistance	Food Bank/Home-Delivered Meals	Health Education/Risk Reduction	Housing	Linguistics Services	Medical Transportation Outreach Services	Other Professional Services	Psvchosocial Support Services	Referral for Health Care and		Renabilitation Services	Kespite Care	Substance Abuse Services (residential)	EHE Initiative Services	Rationale
Client Demographics	1		1				1						1 1					1		_	- 1	_							
Year of birth	•	•	•	٠	•	•	•		•	•	•	•	•	•	•	•	•	•	•	• •	•	•	•			•	•	ŀ	2,6
Ethnicity	•	•	•	٠	•	•	•	•	•	•	•	•	•	•	•	•	•	•	•	• •	•	•	•		_	•	•	•	2,3,6
Hispanic subgroup	•	•	•	٠	•	•	•	•	•	•	•	•	•	•	•	•	•	•	•	• •	•	_	•		_	•	•	•	2,3,6
Race	•	•	•	٠	•	•	•	•	•	•	•	•	•	•	•	•	•	•	•	• •	•	•	•		• •	•	•	•	3,6
Asian subgroup	•	•	•	٠	•	•	•	•	•	•	•	•	•	•	•	•	•	•	•	• •	•	•	•		• •	•	•	•	3,6
NHPI subgroup	•	•	•	٠	•	•	•	•	•	•	•	•	•	•	•	•	•	•	•	• •	•	•	•		• •	•	•	•	3,6
Gender	•	•	•	•	•	•	•	•	•	•	•	•	•	•	•	•	•	•	•	• •	•	•	•		• •	•	•	•	2,3,6
Sex at birth	•	•	•	•	•	•	•	•	•	•	•	•	•	•	•	•	•	•	•	• •	•	•	•		• •	•	•	•	2,3,6
Health coverage	•	•	•	٠	•	•	•	•	•	•	•	•	•															•	2,6
Housing status	•	•											•					•										•	2,6
Housing status collection date	•	•											•					•										•	2,6
Federal poverty level percent	•	•											•															•	2,6
HIV/AIDS status	•	•											•															•	2,3
Client risk factor	•	•											•															•	6
Vital status	•	•											•															•	4,5
HIV diagnosis year (for new clients)	•	•											•															•	2,3
New client (for EHE initiative-funded providers)	•	•	•	•	•	•	•	•	•	•	•	•	•	•	•	•	•	•	•	• •	•	•	•		• •	•	•	•	1,6
Received services previous year (for EHE initiative-funded providers) Client Clinical Data	•	•											•															·	3,4,6
First outpatient/ambulatory health service visit date	•																												2,3,4
Outpatient ambulatory health service visits and dates	•						1																						3,4
CD4 counts and dates	•						1																	T		1			3,4
Viral load counts and dates	•																												3,4
Prescribed ART	•																							T		T			3,4
Screened for syphilis	•																												3
Pregnant	•																							T					2,3,4
Date of first positive HIV test (for clients with new HIV diagnosis)	•																							1					1,3,4,5,6
Date of OAHS visit after first positive HIV test (for clients with new HIV diagnosis)	•																												1,3,4,5

Appendix B. Administrative and Technical Services Definitions

Administrative or Technical Support: The provision of quality and responsive support services to an organization. These may include human resources, financial management, and administrative services (e.g., property management, warehousing, printing/ publications, libraries, claims, medical supplies, and conference/training facilities).

Capacity Development: Services to develop a set of core competencies that in turn help organizations foster effective HIV health care services, including the quality, quantity, and cost-effectiveness of such services. These competencies also sustain the infrastructure and resource base necessary to develop and support these services. Core competencies include management of program finances; effective HIV service delivery, including quality assurance, personnel management, and board development; resource development, including preparation of grant applications to obtain resources and purchase supplies/equipment; service evaluation; and development of cultural competency.

Fiscal Intermediary Support: The provision of administrative services to the recipient of record by a pass-through organization. The responsibilities of these organizations may include determining the eligibility of providers, deciding how funds are allocated to providers, awarding funds to providers, monitoring providers for compliance with RWHAP-specific requirements, and completing required reports.

Other Fiscal Services: The receipt or collection of reimbursements on behalf of health care professionals for services rendered or other related fiduciary services pursuant to health care professional contracts.

Planning or Evaluation: The systematic (orderly) collection of information about the characteristics, activities, and outcomes of services or programs to assess the extent to which objectives have been achieved, to identify needed improvements, and/or to make decisions about future programming.

Quality Management: The coordination of activities aimed at improving patient care, health outcomes, and patient satisfaction. To be effective, a CQM program requires:

- Specific aims based in health outcomes
- Support by identified leadership
- Accountability for CQM activities
- Dedicated resources
- Use of data and measurable outcomes to determine progress and make improvements to achieve the aims cited above

Please see <u>PCN #15-02</u> for further information.

Technical Assistance: Identifying the need for and the delivery of practical program and technical support to the RWHAP community. These services should help recipients, planning bodies, and communities affected by HIV and AIDS to design, implement, and evaluate RWHAP-supported planning and primary care service-delivery systems.

Glossary

Active client: A person who was a client when the reporting period ended and is expected to continue in the program during the next reporting period.

Affected client: A family member or partner of a person with HIV who receives at least one RWHAP support service during the reporting period.

AIDS: Acquired Immunodeficiency Syndrome. An advanced stage of HIV infection when CD4+ T- lymphocyte values are usually in a persistently depressed condition.

ART: Antiretroviral therapy. Standard ART consists of the combination of at least three antiretroviral drugs to maximally suppress the HIV virus and stop the progression of HIV disease.

ARV: Antiretroviral. A drug that interferes with the ability of a retrovirus, such as HIV, to make more copies of itself.

CDC: <u>Centers for Disease Control and Prevention</u>. The U.S. Department of Health and Human Services agency that administers HIV prevention programs, including the HIV Prevention Community Planning Process, among others. CDC is responsible for monitoring and reporting infectious diseases, administers HIV surveillance grants, and publishes epidemiologic reports such as the HIV Surveillance Report.

Client: A person who is eligible to receive at least one RWHAP service during the reporting period. See affected client, active client, or indeterminate client.

Clinical care provider: A physician, physician assistant, clinical nurse specialist, nurse practitioner, or other health care professional who is certified in their jurisdiction to prescribe antiretroviral therapy.

Combination therapy: Two or more drugs or treatments used together to achieve optimum results against HIV/AIDS. For more information on treatment guidelines, visit: <u>HIV/AIDS Treatment Guidelines</u>

Confidential information: Information, such as name, gender, age, and HIV status, that is collected on the client and the unauthorized disclosure of which could cause the client unwelcome exposure or discrimination.

Consortium/HIV care consortium: An association consisting of one or more public, and one or more nonprofit private, health care, and support providers; people with HIV groups; and community-based organizations operating within areas determined by the state to be most affected by HIV disease. The consortium agrees to use RWHAP Part B grant assistance to plan, develop, and deliver (directly or through agreement with others) comprehensive outpatient health and support services for people with HIV. Agencies constituting the consortium are required to have a record of service to populations and subpopulations with HIV.

Continuum of care: An approach that helps communities plan for and provide a full range of emergency and long-term service resources to address the various needs of people with HIV.

Contract: An agreement between two or more parties, especially one that is written and enforceable by law.⁵ For the purposes of the RSR, contracts include formal contracts, memoranda of understanding, or other agreements.

Core medical services: A set of essential, direct health care services provided to people with HIV and specified in the Ryan White HIV/AIDS Treatment Extension Act.

Division of Policy and Data: The division within HRSA HAB that serves as HAB's focal point for program data collection and analysis, development of policy guidance, advancement of implementation science, and analyses of data for reports for dissemination, coordination of program and clinical performance activities, and technical assistance and training internally and externally. The Division of Policy and Data coordinates all data technical assistance activities for HAB in collaboration with each HRSA HAB division.

Eligible Scope Reporting: The method of data reporting where providers must report client-level data on clients who are RWHAP-eligible and received at least one service for which the provider received RWHAP funding.

Eligible Services reporting: The method of data reporting where one must report client-level data on clients who are eligible and received at least one service for which the provider received RWHAP or RWHAP-related funding (including program income and pharmaceutical rebates) to provide the service.

EMA/TGA: Eligible Metropolitan Area/Transitional Grant Area. The geographic area eligible to receive RWHAP Part A funds. The boundaries of the EMA/TGA are defined by the Census Bureau. Eligibility is determined by AIDS cases reported to the CDC. Some EMA/TGAs include just one city, and others are composed of several cities and/ or counties. Some EMA/TGAs extend across more than one state.

eUCI: Encrypted Unique Client Identifier. A unique alphanumeric code that distinguishes one RWHAP client from all others and is the same for the client across all provider settings.

Exposure category: See risk factor.

Family-centered: A model in which systems of care under RWHAP Part D are designed to address the needs of people with HIV and affected family members as a unit by providing or arranging for a full range of services. The family structures may range from the traditional, biological family unit to nontraditional family units with partners, significant others, and unrelated caregivers.

⁵ Contract. (n.d.). *The American Heritage® Dictionary of the English Language*, Fourth Edition. Accessed November 28, 2018, at Dictionary.com: <u>https://dictionary.reference.com/browse/contract</u>.

Fee-for-service: The method of billing for health services whereby a physician or other health service provider charges the payer (whether it be the patient or their health insurance plan) separately for each patient encounter or service rendered.

GCMS: The Grantee Contract Management System. An electronic data system that RWHAP recipients use to manage their subrecipient contracts.

HAB: HIV/AIDS Bureau. The HHS HRSA bureau that is responsible for administering RWHAP. Within HRSA HAB, the Division of Metropolitan HIV/AIDS Programs administers RWHAP Part A; the Division of State HIV/AIDS Programs administers RWHAP Part B and the RWHAP AIDS Drug Assistance Program (ADAP); the Division of Community HIV/AIDS Programs administers RWHAP Part C, D, the RWHAP Part F Dental Reimbursement Program, and the RWHAP Part F Community-Based Dental Partnership Program; and the Office of Training and Capacity Development administers the RWHAP Part F AIDS Education and Training Centers Program and the RWHAP Part F Special Projects of National Significance Program. HAB's Division of Policy and Data administers HIV evaluation studies, the Ryan White HIV/AIDS Program Services Report, the RWHAP ADAP Data Report, the Dental Services Report, the Allocation and Expenditure Reports.

High-risk insurance pool: A state health insurance program that provides coverage for people who are denied coverage due to a preexisting condition or who have health conditions that would normally prevent them from purchasing coverage in the private market.

HIP: Health insurance premium and cost-sharing assistance for low-income individuals. A program that provides financial assistance for eligible clients with HIV to maintain continuity of health insurance or to receive medical and pharmacy benefits under a health care coverage program. The service provision consists of either/or both of the following: paying health insurance premiums to provide comprehensive HIV Outpatient Ambulatory Health Services and pharmacy benefits that offer a full range of HIV medications for eligible clients and/or paying cost-sharing on behalf of the client.

HIV disease: Any signs, symptoms, or other adverse health effects due to the human immunodeficiency virus.

HOPWA: Housing Opportunities for Persons with AIDS. A program administered by the U.S. Department of Housing and Urban Development (HUD) that provides funding to support housing for people with HIV and their families.

HRSA: Health Resources and Services Administration. A federal public health agency within HHS that is responsible for directing national health programs that improve the nation's health by assuring equitable access to comprehensive, quality health care for all. HRSA works to improve and extend life for people with HIV, provides primary health care to medically underserved people, serves women and children through state programs, and trains a health workforce that is both diverse and motivated to work in underserved communities. HRSA administers RWHAP.

Indeterminate client: A child aged 2 years or younger with an HIV status that is not yet determined but was born to a mother with HIV.

Inpatient setting: This includes hospitals, emergency rooms and departments, and residential facilities where clients typically receive food and lodging as well as treatments.

Institution: This includes residential, health care, and correctional facilities. Residential facilities include supervised group homes and extended treatment programs for alcohol and other drug misuse or for mental illness. Health care facilities include hospitals, nursing homes, and hospices. Correctional facilities include jails, prisons, and correctional halfway houses.

Laboratory services: Services provided by a licensed clinical laboratory responsible for analyzing client specimens to inform the diagnosis, treatment, and evaluation of health factors for people with HIV.

MAI: Minority AIDS Initiative. A national initiative that provides special resources to reduce the spread of HIV and improve health outcomes for people with HIV within communities of color. This initiative was enacted to address the disproportionate impact of the disease in such communities.

Not medically indicated: A determination made by a clinical care provider that a service, procedure, or treatment is not medically necessary. Medically necessary health care services are procedures used by a prudent medical care provider to diagnosis or treat an illness, injury, or disease or its symptoms in a manner that is (1) in accordance with generally accepted standards of medical practice; (2) clinically appropriate in terms of type, frequency, extent, site, and duration, and considered effective for a patient's illness, injury, or disease; and (3) not primarily for the convenience of the patient or treating clinical care provider.

OI: Opportunistic infection. An infection or cancer that occurs in people with weak immune systems due to HIV, cancer, or immunosuppressive drugs such as corticosteroids or chemotherapy. Kaposi's sarcoma, Pneumocystis jiroveci pneumonia, toxoplasmosis, and cytomegalovirus are all examples of such infections.

OMB: Office of Management and Budget. The office within the executive branch of the federal government that prepares the president's annual budget, develops the federal government's fiscal program, oversees administration of the budget, and reviews government regulations.

Outpatient setting: Outpatient/ambulatory health services that provide diagnostic and therapeutic-related activities directly to a client by a licensed health care provider in an outpatient medical setting. Outpatient medical settings may include clinics, medical offices, mobile vans, using telehealth technology, and urgent care facilities for HIV-related visits.

Provider: The agency that provides direct services to clients (and their families) or the recipient. A provider may receive funds as a recipient (such as under RWHAP Parts C and D) or through a contractual relationship with a recipient funded directly by RWHAP. See also subrecipient.

Real-time electronic data network: A real-time data network allows clients' health information to be created and managed by authorized providers in a digital format that is capable of being shared with other providers across more than one health care organization. It is a network of electronic health records.

Recipient: An organization receiving financial assistance directly from an HHSawarding agency to carry out a project or program. A recipient also may be a recipientprovider if it provides direct services in addition to administering its grant.

Recipient-provider: An organization that receives RWHAP funds directly from HRSA HAB and provides direct client services.

Reporting period: A 12-month period, January 1 through December 31, of the calendar year.

Risk factor or risk behavior/exposure category: Behavior or other factor that places a person at risk for HIV. This includes such factors as male-to-male sexual contact and injection drug use. See also transmission category.

RSR: Ryan White HIV/AIDS Program Services Report.

RWHAP-funded service: A service paid for with Ryan White HIV/AIDS Program funds.

RWHAP Part A: The Part of RWHAP that provides direct financial assistance to designated EMAs/TGAs who have been the most severely affected by the HIV epidemic. The purpose of these funds is to deliver or enhance HIV-related core medical and support services to people with HIV.

RWHAP Part B: The Part of RWHAP that authorizes the distribution of federal funds to states and territories to improve the quality, availability, and delivery of core medical and support services for people with HIV. RWHAP emphasizes that such care and support is part of a coordinated continuum of care designed to improve medical outcomes.

RWHAP Part B ADAP: AIDS Drug Assistance Program. The Part of RWHAP that authorizes the distribution of federal funds to states and territories to provide FDA-approved medications to low-income people with HIV who have limited or no health coverage from private insurance, Medicaid, or Medicare. Congress designates a portion of the RWHAP Part B appropriation for the RWHAP ADAP base.

RWHAP Part C: The Part of RWHAP that provides funding to local community-based organizations to support outpatient/ambulatory health services and support services for people with HIV through Early Intervention Services program grants.

RWHAP Part D: The Part of RWHAP that supports coordinated family-centered outpatient care for women, infants, children, and youth with HIV.

RWHAP-related funding of services: Refers to RWHAP-eligible services that are funded with program income or pharmaceutical rebates, as distinguished from direct RWHAP grant funds. See <u>PCN 15-03 (Clarifications Regarding the Ryan White HIV/AIDS Program and Program Income)</u> and <u>PCN 15-04 (Utilization and Reporting of Pharmaceutical Rebates)</u> for additional information.

Ryan White HIV/AIDS Treatment Extension Act of 2009: Legislation that addresses the health care and service needs of low-income people with HIV and their families in the United States and its territories.

Second-level provider: An organization that receives RWHAP funds from a recipient through a fiscal intermediary service provider.

Subrecipient: The legal entity that receives funds from a recipient and is accountable to the recipient for the use of the funds provided. Subrecipients may provide direct client services or administrative services directly to a recipient.

Support services: A set of services needed to achieve medical outcomes that affect the HIV-related clinical status of a person with HIV.

Transmission category: The term for the classification of cases that summarizes an adult's or adolescent's possible HIV risk factors; the summary classification results from selecting, from the presumed hierarchical order of probability, the one (single) risk factor most likely to have been responsible for transmission. For surveillance purposes, a diagnosis of HIV infection is counted only once in the hierarchy of transmission categories. Adults or adolescents with more than one reported risk factor for HIV infection are classified in the transmission category listed first in the hierarchy. The exception is men who had sexual contact with other men and injected drugs; this group makes up a separate transmission category.⁶

UEI: A 12-digit alphanumeric identifier that <u>SAM.gov</u> provided to all entities who register to do business with the federal government. It replaced the DUNS number.

XML: Extensible Markup Language. A standard, simple, and widely adopted method of formatting text and data so it can be exchanged across different computer platforms, languages, and applications.

⁶ Centers for Disease Control and Prevention. HIV Surveillance Report, 2019; vol. 32. <u>http://www.cdc.</u> <u>gov/hiv/library/reports/hiv-surveillance.html</u>. Published May 2021. Accessed November 16, 2021.